

AGENDA

Meeting of the Connect Transit Board of Trustees

January 28, 2020

4:30 P.M.

Connect Transit Board Room 351 Wylie Drive, Normal, Illinois 61761

- A. Call to Order
- B. Roll Call
- C. Public Comments
- D. Consent Agenda
 - 1. Approval of December 5, 2019 Board Meeting *Minutes* and *Special Board Meeting Minutes* of December 17, 2019
 - 2. Disbursements for the months of November and December 2019
 - 3. Monthly Statistical Report for December 2019
 - 4. Cardinal Infrastructure Federal Report
- E. New Business
 - 1. Recommendation to Approve Contract Amendment for Solar Array and Electrical Infrastructure
 - 2. Recommendation to Approve Contract Amendment for RFP 19-01 Bus Stop Improvement Plan: Site Design
- F. General Manager's Report
 - 1. Fiscal Year 2020 Strategic Plan Update
- G. Trustee's Comments
- H. Executive Session
 - 1. ILCS 120/2(c)(1) Personnel Matters
 - Adjournment

I.



November 2019

Financial and Statistical Reports

Connect Transit Cash Disbursement Report November 2019

Name	Check Number	Date	Amount	Description
1st Ayd Corporation	00051073	01-Nov-19	\$366.83	Cleaning Supplies
4Imprint	00051074	01-Nov-19	\$568.50	Advertsing- Promotions
A.T.U C.O.P.E.	00051103	08-Nov-19	\$163.90	Payroll Deduction
A-1 Fencing, Inc	00051147	15-Nov-19	\$5,734.00	Fencing at Normal Walmart Shelter
ABC Bus Companies	00051104	08-Nov-19	\$1,645.21	Bus Parts
ABC Bus Companies	00051148	15-Nov-19	\$1,050.03	Bus Parts
ABC Bus Companies	00051180	22-Nov-19	\$908.58	Bus Parts
Ace-Hi Glass Co.	00051105	08-Nov-19	\$945.96	Glass
Advance Auto Parts	00051075	01-Nov-19	\$316.48	Maintenance Supplies
Advance Auto Parts	00051106	08-Nov-19	\$134.38	Maintenance Supplies
Advance Auto Parts	00051149	15-Nov-19	\$24.83	Maintenance Supplies
Airgas USA, LLC	00051150	15-Nov-19	\$157.81	Welding Supplies
Airgas USA, LLC	00051181	22-Nov-19	\$56.97	Welding Supplies
Alex Moonan	00051182	22-Nov-19	\$68.69	Uniform Reimbursements
malgamated Transit Union Local 752	00051107	08-Nov-19	\$6,397.75	Payroll Deduction
Amalgamated Transit Union Local 752	00051183	22-Nov-19	\$100.00	Payroll Deduction
mazon Capital Service	00051076	01-Nov-19	\$624.20	Office Supplies & Equipment
Amazon Capital Service	00051108	08-Nov-19	\$98.03	Garage Maintenance Equipment
Amazon Capital Service	00051151	15-Nov-19	\$961.85	Office Supplies & Equipment
ancel, Glink, Diamond, Bush, DiCianni &	00051184	22-Nov-19	\$1,150.00	Legal Service
Aramark Uniform Services	00051077	01-Nov-19	\$221.12	Cleaning Uniforms & Rugs
Aramark Uniform Services	00051109	08-Nov-19	\$515.14	Cleaning Uniforms & Rugs
Aramark Uniform Services	00051152	15-Nov-19	\$275.12	Cleaning Uniforms & Rugs
ramark Uniform Services	00051185	22-Nov-19	\$262.64	Cleaning Uniforms & Rugs
ssurance Agency, Ltd.	00051186	22-Nov-19	\$15,428.00	Insurance
Vall Technologies	00051153	15-Nov-19	\$1,405.00	Software & Tech Support
sellas Landscaping	00051187	22-Nov-19	\$1,370.00	Snow Removal
ill's Key and Lock	00051078	01-Nov-19	\$18.40	Locks & Keys
Sirkey's Farm Store, Inc	00051154	15-Nov-19	\$361.92	Bus Parts
Blue Cross and Blue Shield of Illinois	00051079	01-Nov-19	\$115,013.00	Insurance
Fink's Incorporated	00051188	22-Nov-19	\$179.64	Consulting
anvas Solutions, Inc.	00051189	22-Nov-19	\$15,588.00	Software Licensing
ardinal Infrastructure	00051155	15-Nov-19	\$6,000.00	Consulting
entral Illinois Trucks Inc.	00051110	08-Nov-19	\$2,571.95	Bus Parts
entral Illinois Trucks Inc.	00051156	15-Nov-19	\$2,773.11	Bus Parts
entral Illinois Trucks Inc.	00051190	22-Nov-19	\$181.96	Bus Parts
Central States Bus Sales, Inc	00051157	15-Nov-19	\$425.48	Bus Parts
HEMSEARCH H2O SOLUTIONS	00051080	01-Nov-19	\$675.00	Water Treatment
IRBN, LLC	00051191	22-Nov-19	\$347.84	Internet
ity of Bloomington	00051081	01-Nov-19	\$723.30	Utilities
ity of Bloomington	00051111	08-Nov-19	\$122.85	Utilities
lark Baird Smith, LLP	00051192	22-Nov-19	\$1,785.00	Legal Service
lean Exhaust Specialist	00051082	01-Nov-19	\$738.98	Outside Repair Services
lean Exhaust Specialist	00051158	15-Nov-19	\$738.98	Outside Repair Services
liftonLarsonAllen LLP	00051112	08-Nov-19	\$6,400.00	Audit Services
orn Belt Energy Corp.	00051193	22-Nov-19	\$3,951.67	Utilities
ornerstone Government Affairs	00051159	15-Nov-19	\$3,333.33	Consulting
rown Lift Trucks-735	00051194	22-Nov-19	\$100.00	
Cummins Crosspoint	00051194	08-Nov-19		Shop Tools
			\$436.57	Bus Parts
Cummins Crosspoint	00051160	15-Nov-19 22-Nov-19	\$5,100.94 \$932.72	Bus Parts Bus Parts
Cummins Crosspoint	00051195			



Connect Transit Cash Disbursement Report November 2019

Name	Check Number	Date	Amount	Description
Diane Vukovich	00051114	08-Nov-19	\$367.08	
ion Owen Tire Service, Inc.	00051083	01-Nov-19	\$19.77	Bus Parts
Don Owen Tire Service, Inc.	00051115	08-Nov-19	\$115.00	Bus Parts
vergreen FS	00051116	08-Nov-19	\$844.00	Propane
vergreen FS	00051162	15-Nov-19	\$1,480.15	Propane
ast Signs	00051163	15-Nov-19	\$415.00	Printed Materials
astenal Company	00051084	01-Nov-19	\$53.39	Bus Parts
astenal Company	00051196	22-Nov-19	\$4.76	Bus Parts
asteners Etc.	00051117	08-Nov-19	\$1,609.52	Maintenance Supplies
fasteners Etc.	00051164	15-Nov-19	\$656.75	Maintenance Supplies
asteners Etc.	00051197	22-Nov-19	\$280.66	Maintenance Supplies
MLASource	00051118	08-Nov-19	\$3,033.96	Consulting Fees
rontier	00051165	15-Nov-19	\$899.00	Telephone
S Custom Turf	00051166	15-Nov-19	\$280.50	Building Maintenance
atekeeper Systems, INC.	00051085	01-Nov-19	\$724.08	Bus Parts
enfare	00051086	01-Nov-19	\$617.52	Software and Hardware
illig LLC	00051119	08-Nov-19	\$203.28	Bus Parts
Sillig LLC	00051198	22-Nov-19	\$25.20	Bus Parts
ilenda Lafever	00051199	22-Nov-19	\$55.00	
lobal Equipment Company	00051120	08-Nov-19	\$68.44	Garage Supplies
overnment Finance Officers Association	00051121	08-Nov-19	\$560.00	Dues & Subscriptions
Freat Plains Media	00051122	08-Nov-19	\$1,400.00	Radio Advertising
reatland Corporation	00051123	08-Nov-19	\$166.49	Office Supplies
eritage Machine & Welding, Inc.	00051124	08-Nov-19	\$358.98	Bus Parts
CMA 457 Retirement Trust	ACH	07-Nov-19	\$29,757.22	Payroll Deduction
CMA 457 Retirement Trust	ACH	21-Nov-19	\$29,295.46	Payroll Deduction
inois Department of Revenue	00051125	08-Nov-19	\$12,767.22	Payroll Deduction
inois Department of Revenue	00051200	22-Nov-19	\$12,587.44	Payroll Deduction
linois Labor Law Poster Service	00051126	08-Nov-19	\$79.50	Dues & Subscriptions
linois Oil Marketing Equipment, Inc.	00051167	15-Nov-19	\$453.19	Fuel Station
linois State Disbursement Unit	00051127	08-Nov-19	\$739.65	Payroll Deduction
linois State Disbursement Unit	00051201	22-Nov-19	\$707.79	Payroll Deduction
idiana State Collection Unit (INSCCU)	00051128	08-Nov-19	\$70.00	Payroll Deduction
idiana State Collection Unit (INSCCU)	00051202	22-Nov-19	\$70.00	Payroll Deduction
iterstate Batteries of Mid-Illinois	00051087	01-Nov-19	\$1,951.60	Bus Parts
ashia d/b/a Inbox Loan	00051129	08-Nov-19	\$65.00	Payroll Deduction
ashia d/b/a Inbox Loan	00051203	22-Nov-19	\$65.00	Payroll Deduction
EITH Engineering Design	00051130	08-Nov-19	\$1,262.64	Building & Improvements
en's Oll Service, Inc	00051088	01-Nov-19	\$16,619.35	Diesel, Gas, Oll, Antifreeze
en's Oil Service, Inc	00051131	08-Nov-19	\$17,245.34	Diesel, Gas, Oil, Antifreeze
en's Oil Service, Inc	00051168	15-Nov-19	\$14,796.34	Diesel, Gas, Oil, Antifreeze
en's Oil Service, Inc	00051204	22-Nov-19	\$12,736.60	Diesel, Gas, Oil, Antifreeze
irby Risk Corporation	00051204	22-Nov-19	\$135.30	Bus Parts
happ Concrete Contractors, Inc	00051159	15-Nov-19	\$31,052.00	Shelter Pads
wis, Yockey & Brown, Inc	00051170	15-Nov-19	\$2,823.47	Bus Shelters
FTS & MORE LLC			(17.2 × 1.4	
sa McKeithen	00051132	08-Nov-19	\$265.00	Materials & Supplies
larcus Raiston	00051133	08-Nov-19	\$159.98	Uniform Reimbursement
	00051171	15-Nov-19	\$119.61	Uniform Reimbursement
1arsha L Combs-Skinner 1arsha L Combs-Skinner	00051134	08-Nov-19	\$673.85	Payroll Deduction
larsha L Combs-Skinner	00051206	22-Nov-19	\$673.85	Payroll Deduction
IcLean County PONY Baseball Inc	00051172	15-Nov-19	\$300.00	Advertising
lenards	00051207	22-Nov-19	\$129.33	Building Maintenance and Shop Tools



Connect Transit Cash Disbursement Report November 2019

Name	Check Number	Date	Amount	Description
lichelin North America, Inc	00051135	08-Nov-19	\$4,372.87	Tires
idwest Transit Equipment, Inc.	00051089	01-Nov-19	\$1,674.45	Bus Parts
ller Janitor Supply	00051090	01-Nov-19	\$140.39	Maintenance Supplies
iller Janitor Supply	00051136	08-Nov-19	\$54.95	Maintenance Supplies
ller Janitor Supply	00051208	22-Nov-19	\$161,66	Maintenance Supplies
inerva Promotions	00051091	01-Nov-19	\$513.25	Uniforms
Inerva Promotions	00051209	22-Nov-19	\$826,50	Uniforms
lorris Avenue Garage	00051092	01-Nov-19	\$112.00	Vehicle Inspection
lorris Avenue Garage	00051137	08-Nov-19	\$140.00	Vehicle Inspection
lorris Avenue Garage	00051210	22-Nov-19	\$56.00	Vehicle Inspection
otion Industries, Inc.	00051211	22-Nov-19	\$163,68	Bus Parts
				has been a torn the star
utual of Omaha	00051093	01-Nov-19	\$15,088.41	Life, AD&D, STD & LTD
apa Auto Parts	00051173	15-Nov-19	\$17.28	Bus Parts
uhoff Media	00051174	15-Nov-19	\$550.00	Advertising
F Occupational Health	00051175	15-Nov-19	\$355.50	Drug Testing
ragon Promotions	00051094	01-Nov-19	\$937.76	Advertising- Promotions
roll	ACH	07-Nov-19	\$198,319.98	
yroll	ACH	21-Nov-19	\$202,999.26	
rsonal Finance Company LLC	00051138	08-Nov-19	\$80.00	Payroll Deduction
rsonal Finance Company LLC	00051212	22-Nov-19	\$80.00	Payroll Deduction
ercy Auto Body	00051095	01-Nov-19	\$2,025.98	Outside Repair
ercy Auto Body	00051139	08-Nov-19	\$2,154.00	Outside Repair
co Companies, LTD	00051096	01-Nov-19	\$640.00	Building Maintenance
airie Signs	00051213	22-Nov-19	\$88.74	Maps, Schedules & Printed Materials
public Services # 368	00051097	01-Nov-19	\$197.50	Garbage Disposal
ss & White Co.	00051098	01-Nov-19	\$141.88	Bus Washer
n Leman	00051099	01-Nov-19	\$67.03	Outside Repair
n Leman	00051214	22-Nov-19	\$901.14	Outside Repair
co, Inc	00051140	08-Nov-19	\$2,355.00	Software Upgrade
ithtown Wrecker Service, Inc.,	00051141	08-Nov-19	\$0.00	Towing
uthtown Wrecker Service, Inc.,	00051141	08-Nov-19	\$312.50	Towing
uthtown Wrecker Service, Inc.,	00051215	22-Nov-19	\$125.00	Towing
nbelt Rentals	00051176	15-Nov-19	\$209.34	Machine Rental
e Aftermarket Parts Company LLC	00051100	01-Nov-19	\$4,112.31	Bus Parts
e Aftermarket Parts Company LLC	00051142	08-Nov-19	\$8,347.62	Bus Parts
e Aftermarket Parts Company LLC	00051177	15-Nov-19	\$1,232.95	Bus Parts
e Aftermarket Parts Company LLC	00051216	22-Nov-19	\$1,955.25	Bus Parts
ermo King Quad Cities, Inc.	00051178	15-Nov-19	\$120.80	Bus Parts
nto Apache d/b/a Comet Loans	00051143	08-Nov-19	\$0.00	Payroll Deduction
nto Apache d/b/a Comet Loans	00051143	08-Nov-19	\$55.00	Payroll Deduction
wn of Normal	00051101	01-Nov-19	\$381.80	Utilites
wn of Normal - Parks & Rec	00051144	08-Nov-19	\$275.00	Misc Expense
AVELERS	00051145	08-Nov-19	\$5,134.01	Insurance Deductible
uck Centers, Inc.	00051217	22-Nov-19	\$1,659.00	Bus Parts
ited States Treasury	ACH	12-Nov-19	\$71,680.20	Federal Tax Payments
ited States Treasury	ACH	26-Nov-19	\$70,179.89	Federal Tax Payments
rizon Wireless	00051146	08-Nov-19	\$1,791.70	Mobile Data Terminals for SS
a - Commerce Bank	00051102	01-Nov-19	\$356.05	Legal
a - Commerce Bank	00051102	01-Nov-19	\$8.00	Support Vehicles
sa - Commerce Bank	00051102	01-Nov-19	\$586.25	Building Maintenance
sa - Commerce Bank	00051102	01-Nov-19	\$80.33	Advertising- Employment
sa - Commerce Bank	00051102	01-Nov-19	\$52.24	Bus Parts-FR
sa - Commerce Bank	00051102	01-Nov-19	\$7.37	Freight
	00051102	01-Nov-19	\$212.72	Office Equipment



Connect Transit **Cash Disbursement Report** November 2019

Name	Check Number	Date	Amount	Description
Visa - Commerce Bank	00051102	01-Nov-19	\$15.89	Office Supplies
Visa - Commerce Bank	00051102	01-Nov-19	\$319.96	Software Licensing
Visa - Commerce Bank	00051102	01-Nov-19	\$1,451.91	Trustee's Expense
Visa - Commerce Bank	00051102	01-Nov-19	\$4,778.75	Travel & Meetings
Visa - Commerce Bank	00051102	01-Nov-19	\$363.00	Employee Recognition
Visa - Commerce Bank	00051102	01-Nov-19	\$174.44	Advertising- Promotions
Visa - Commerce Bank	00051102	01-Nov-19	\$922.92	Safety & Training
WEEK Television Inc	00051179	15-Nov-19	\$200.00	Advertising- Media
WGLT	00051218	22-Nov-19	\$600.00	Radio Advertising

Grand Total \$1,024,859.33

Bloomington Normal Public Transit

Balance Sheet

.48
.51
.15
46
.00
48
08
78
26
86
48
02
00
00
17
00
67
77
62
00
39
80
86

Bloomington Normal Public Transit

Income Statement With Approved Budget

Ũ	From Period 5	Division: 98 Operating Profit/Loss	ofit/Loss	A	As of: 11/30/2019	6
Thru Fiscal Year: 2020 Thr	Thru Period 5	Nov-2019		Jul-2019 Nov-2019		Approved Budget
Operating Revenue						
Passenger Fares		\$52,589.09	6.71%	\$295,259.19	37.66%	\$784,000.00
ISU Contract Fare		\$46,325.00	8,29%	\$231,625.00	41.44%	\$559,000.00
Other Contract Fares		\$14,519.26	10.30%	\$60,718.08	43.06%	\$141,000.00
Advertising Revenue		\$9,250.16	6.17%	\$45,831,90	30.55%	\$150,000.00
Miscellaneous Revenue		\$9,531.36	317.71%	\$20,054.90	668.50%	\$3,000.00
Total Operating Revenue		\$132,214.87	8.08%	\$653,489.07	39.92%	\$1,637,000.00
Operating Expenses						
Operators Wages		\$483,758.50	8.38%	\$2,449,428,41	42.44%	\$5,772,000.00
Maintenance Wages		\$76,682.95	6.85%	\$386,773.83	34.53%	\$1,120,000.00
Administration Wages		\$78,994.59	7.75%	\$406,569.72	39.90%	\$1,019,000.00
Employer Payroll Tax Expense		\$48,324.04	7.46%	\$246,038.27	37.97%	\$648,000.00
Retirement Plan		\$26,227.20	6.87%	\$136,854.56	35.83%	\$382,000.00
Group Insurance		\$121,487.48	6.92%	\$602,544.92	34.31%	\$1,756,000.00
Uniform Expense		\$1,496.73	4.05%	\$8,456.69	22.86%	\$37,000.00
Professional Services		\$10,483.33	3.38%	\$81,563.06	26.31%	\$310,000.00
Outside Repair-Labor		\$5,343.95	7.74%	\$16,375.13	23.73%	\$69,000.00
Contract Maintenance Services		\$7,515.29	6.83%	\$39,233.20	35.67%	\$110,000.00
Custodial Services		\$764.60	4.78%	\$4,983.67	31.15%	\$16,000.00
Employee Recruiting/Testing/Temp Help	mp Help	\$1,010.00	6.31%	\$4,015.86	25.10%	\$16,000.00
Fuel		\$58,335.39	5.61%	\$332,809.96	32.03%	\$1,039,000.00
Lubricants		\$2,288.68	5.20%	\$10,655.72	24.22%	\$44,000.00
Tires		\$526.00	0.58%	\$21,969.09	24.41%	\$90,000.00
Bus Repair Parts		\$25,181.89	14.73%	\$94,328.25	55.16%	\$171,000.00
Other Materials & Supplies		\$3,438.25	8.45%	\$18,866.17	46.35%	\$40,700.00
Shelters/Signs/Shop Tools		\$2,854.66	28.55%	\$7,751.93	77.52%	\$10,000.00
Computer and Office Supplies		\$65,158,65	32.74%	\$94,515,68	47.50%	\$199,000.00
Utilities		\$8,295.32	2.97%	\$37,645,14	27.08%	\$139,000.00
Corporate Insurance		\$25,353.90	6.34%	\$154,428.21	38.61%	\$400,000.00
Dues/Subscriptions/Fees		\$1,207.88	2.32%	\$23,794.88	45.76%	\$52,000.00
Printing/Marketing/Training		\$7,904.88	2.84%	\$73,020.36	26.27%	\$278,000.00
Total Operating Expenses		\$1,062,634,16	7.75%	\$5,252,622.71	38.29%	\$13,717,700.00
Operating Assistance						
Operating Deficit Before Subsidies and Grants	es and Grants	(\$930,419.29)	2.70%	(\$4,599,133.64)	38.07%	(\$12,080,700.00)
City of Bloomington Operating Assistance	ssistance	\$50,833.33	8.33%	\$254,166.65	41.67%	\$610,000.00
Town of Normal Operating Assitance	ance	\$32,500.00	8.33%	\$162,500.00	41.67%	\$390,000.00
Illinois Downstate Operating Assistance	istance	\$684,640.00	7.75%	\$3,382,446.00	38.31%	\$8,830,000.00
FTA 5307 Operating Assistance		\$152,662.00	7.21%	\$745,539.00	35.20%	\$2,118,000.00
Total Operating Assistance		\$920,635.33	7.71%	\$4,544,651.65	38.04%	\$11,948,000.00
Contraction of the Contract						



December 2019

Financial and Statistical Reports



Connect Transit Cash Disbursement Report December 2019

Name	Check Number	Date	Amount	Description
A.T.U C.O.P.E.	00051219	05-Dec-19	\$163.90	Payroll Deduction
ABC Bus Companies	00051220	05-Dec-19	\$2,808.41	Bus Parts
ABC Bus Companies	00051270	13-Dec-19	\$905.28	Bus Parts
ABC Bus Companies	00051311	20-Dec-19	\$1,182.11	Bus Parts
Ace-Hi Glass Co,	00051221	05-Dec-19	\$540.00	Glass
Ace-Hi Glass Co.	00051271	13-Dec-19	\$630.00	Glass
Advance Auto Parts	00051222	05-Dec-19	\$108.49	Maintenance Supplies
Advance Auto Parts	00051272	13-Dec-19	\$38.72	Maintenance Supplies
Advance Auto Parts	00051312	20-Dec-19	\$177.67	Maintenance Supplies
Airgas USA, LLC	00051223	05-Dec-19	\$304.05	Welding Supplies
Amalgamated Transit Union Local 752	00051224	05-Dec-19	\$6,272.65	Payroll Deduction
Amazon Capital Service	00051225	05-Dec-19	\$827.03	Office Supplies
Amazon Capital Service	00051273	13-Dec-19	\$77.58	Office Supplies
Amazon Capital Service	00051313	20-Dec-19	\$228.19	Office Supplies
Ancel, Glink, Diamond; Bush; DiCianni &	00051274	13-Dec-19	\$2,746.25	Legal Service
Aramark Uniform Services	00051226	05-Dec-19	\$421.12	Cleaning Uniforms & Rugs
Aramark Uniform Services	00051275	13-Dec-19	\$244.76	Cleaning Uniforms & Rugs
Aramark Uniform Services	00051314	20-Dec-19	\$226.76	Cleaning Uniforms & Rugs
Avail Technologies	00051227	05-Dec-19	\$2,810.00	Software & Tech Support
Bellas Landscaping	00051228	05-Dec-19	\$1,855.00	Snow Removal
Bill's Key and Lock	00051229	05-Dec-19	\$74.30	Locks & Keys
Birkey's Farm Store, Inc	00051230	05-Dec-19	\$456.00	Bus Parts
Birkey's Farm Store, Inc	00051276	13-Dec-19	\$361.92	Bus Parts
Black & Decker (US), Inc	00051277	13-Dec-19	\$423.24	Materials & Supplies
Bloomington Radiology SC	00051278	13-Dec-19	\$38.00	Medical Liability
Blue Cross and Blue Shield of Illinois	00051231	05-Dec-19	\$112,033.13	Insurance
Brink's Incorporated	00051315	20-Dec-19	\$141.07	Consulting
Cardinal Infrastructure	00051232	05-Dec-19	\$6,000.00	Consulting
Cardinal Infrastructure	00051279	13-Dec-19	\$6,000.00	Consulting
Central Illinois Trucks Inc.	00051233	05-Dec-19	\$5,572.28	Bus Parts
Central Illinois Trucks Inc.	00051280	13-Dec-19	\$448.65	Bus Parts
Central Illinois Trucks Inc.	00051316	20-Dec-19	\$1,703.95	Bus Parts
ChemStation of Indiana	00051281	13-Dec-19	\$513.40	Garage Supplies
CIRBN, LLC	00051317	20-Dec-19	\$347.84	Internet
City of Bloomington	00051234	05-Dec-19	\$810.13	Utilities
City of Bloomington	00051282	13-Dec-19	\$122.85	Utilities
Commerce Bank HSA	00051318	20-Dec-19	\$3,390.00	Health Savings Accounts
Corn Belt Energy Corp.	00051319	20-Dec-19	\$3,944,44	Utilities
Cornerstone Government Affairs	00051320	20-Dec-19	\$3,333.33	Consulting
Crown Lift Trucks-735	00051283	13-Dec-19	\$252.00	Garage Equipment Repair
Cummins Crosspoint	00051235	05-Dec-19	\$932.72	Bus Parts
Cummins Crosspoint	00051321	20-Dec-19	\$352.87	Bus Parts
Cumulus Media	00051284	13-Dec-19	\$650.00	Radio Advertising
Dish Network	00051285	13-Dec-19	\$102.03	Television Service
Don Owen Tire Service, Inc.	00051236	05-Dec-19	\$33.19	
Don Owen Tire Service, Inc.	00051286	13-Dec-19	\$145.38	Bus Parts
oon Owen Tire Service, Inc.	00051322	20-Dec-19		Bus Parts
DON SMITH PAINT COMPANY			\$296.08	Bus Parts Building Maintenance
and the second	00051323	20-Dec-19	\$63.53	Building Maintenance
icolane USA, Inc.	00051324	20-Dec-19	\$25,581.00	Software Licensing
itan Weltman	00051325	20-Dec-19	\$293.58	Payroll Deduction
Evergreen FS	00051237	05-Dec-19	\$801.46	Fuel
Evergreen FS	00051287	13-Dec-19	\$687.09	Fuel



Connect Transit Cash Disbursement Report December 2019

Name	Check Number	Date	Amount	Description
Farnsworth Group, Inc	00051288	13-Dec-19	\$9,168.00	Uptown Kiosk Engineering
asteners Etc.	00051238	05-Dec-19	\$195.77	Maintenance Supplies
asteners Etc.	00051326	20-Dec-19	\$424.67	Maintenance Supplies
rontier	00051327	20-Dec-19	\$899.37	Telephone
ienfare	00051289	13-Dec-19	\$39.02	Bus Passes
ienfare	00051328	20-Dec-19	\$7,302.53	Bus Passes
Sillig LLC	00051239	05-Dec-19	\$648.54	Bus Parts
illig LLC	00051329	20-Dec-19	\$150.55	Bus Parts
ireat Plains Media	00051240	05-Dec-19	\$910.00	Radio Advertising
ireat Plains Media	00051330	20-Dec-19	\$1,400.00	Radio Advertising
IMA- 457 Retirement Plan	ACH	06-Dec-19	\$29,251.65	Payroll Deduction
MA- 457 Retirement Plan	ACH	19-Dec-19	\$30,924.48	Payroll Deduction
MA- 457 Retirement Plan	ACH	31-Dec-19	\$29,129.42	Payroll Deduction
inois Department of Revenue	00051241	05-Dec-19	\$12,575.84	Payroll Deduction
inois Department of Revenue	00051331	20-Dec-19	\$12,144.00	Payroll Deduction
inois State Disbursement Unit	00051242	05-Dec-19	\$707.79	Payroll Deduction
inois State Disbursement Unit	00051332	20-Dec-19	5647.79	Payroll Deduction
idiana State Collection Unit (INSCCU)	00051243	05-Dec-19	\$70.00	Payroll Deduction
diana State Collection Unit (INSCCU)	00051333	20-Dec-19	\$70.00	Payroll Deduction
terstate Batteries of Mid-Illinois	00051244	05-Dec-19	\$975.80	Bus Parts
terstate Batteries of Mid-Illinois	00051334	20-Dec-19	\$1,463.70	Bus Parts
VIN	00051290	13-Dec-19	\$462.00	Employee Physicals
ison Garmon	00051245	05-Dec-19	\$475.00	Tool Reimbursement
ohn A Jones	00051335	20-Dec-19	\$250.00	Outside Repair Services
seph Isala	00051291	13-Dec-19	\$54.36	Uniform Reimbursement
ashia d/b/a Inbox Loan	00051246	05-Dec-19	\$65.00	Payroll Deduction
ashia d/b/a inbox Loan	00051336	20-Dec-19	\$65.00	Payroll Deduction
CN Solutions	00051247	05-Dec-19	\$1,200.00	Snow Removal
CN Solutions	00051337	20-Dec-19	\$640.00	Snow Removal
en's Oil Service, Inc	00051248	05-Dec-19	\$25,983.97	Fuel
en's Oil Service, Inc	00051292	13-Dec-19	\$2,681.44	Fuel
en's Oil Service, Inc	00051338	20-Dec-19	\$31,273.13	Fuel
ewis, Yockey & Brown, Inc	00051293	13-Dec-19	\$1,581.65	Bus Stop Engineering
larsha L Combs-Skinner	00051249	05-Dec-19	\$673.85	Payroll Deduction
larsha L Combs-Skinner	00051339	20-Dec-19	\$673.85	Payroll Deduction
lenards	00051294	13-Dec-19	\$48.61	Building Maintenance
lenards	00051340	20-Dec-19	\$129.33	Building Maintenance & Shop Tools
lichelin North America, Inc	00051250	05-Dec-19	\$4,926.00	Tires
Idiand Paper Company	00051295	13-Dec-19	\$1,216.40	Office Supplies
lidwest Transit Equipment, Inc.	00051341	20-Dec-19	\$588.32	Bus Parts
liller Janitor Supply	00051296	13-Dec-19	\$429.74	Maintenance Supplies
liller Janitor Supply	00051342	20-Dec-19	\$933.21	Maintenance Supplies
Inerva Promotions	00051297	13-Dec-19	\$383.00	Uniforms
Inerva Promotions	00051343	20-Dec-19	\$213.00	Uniforms
ohawk Mfg. & Supply Co.	00051344	20-Dec-19	\$13.56	Bus Parts
orris Avenue Garage	00051251	05-Dec-19	\$112.00	Vehicle Inspection
orris Avenue Garage	00051345	20-Dec-19	\$56.00	Vehicle Inspection
otion Industries, Inc.	00051252	05-Dec-19	\$35.30	Bus Parts
utual of Omaha	00051252	05-Dec-19	\$14,901.48	
apa Auto Parts	00051255			Life, AD&D, STD & LTD
apa Auto Parts		05-Dec-19	\$136.60	Bus Parts
apa Auto Parts euhoff Media	00051345	20-Dec-19	\$38.94	Bus Parts
Canon Michig	00051298	13-Dec-19	\$1,619.00	Advertising



Connect Transit Cash Disbursement Report December 2019

lame	Check Number	Date	Amount	Description
licor Gas	00051255	05-Dec-19	\$1,399.58	Utilities
berlander Alarm Systems, Inc.	00051256	05-Dec-19	\$208.00	Security Alarm Service Fee
berlander Alarm Systems, Inc.	00051299	13-Dec-19	\$208.00	Security Alarm Service Fee
Il Marketing Equipment, Inc	00051257	05-Dec-19	\$575.00	Outside Repair
rkin Pest Control	00051258	05-Dec-19	\$566.41	Pest Control
rkin Pest Control	00051347	20-Dec-19	\$566.41	Pest Control
F St. Joseph Occupational Health	00051300	13-Dec-19	\$364.50	Drug Testing
yroll	ACH	05-Dec-19	\$196,169.76	
vroli	ACH	19-Dec-19	\$196,268.46	
sonal Finance Company LLC	00051259	05-Dec-19	\$80.00	Payroll Deduction
sonal Finance Company LLC	00051348	20-Dec-19	\$80.00	Payroll Deduction
cy Auto Body	00051301	13-Dec-19	\$4,998.50	Outside Repair
	00051301	20-Dec-19		
rcy Auto Body			\$1,684.50	Outside Repair
ublic Services # 368	00051260	05-Dec-19	\$198.19	Garbage Disposal
ty-Kleen Systems, Inc	00051261	05-Dec-19	\$277.87	Materials & Supplies
tylane Equipment Corp.	00051302	13-Dec-19	\$1,933.00	Garage Maintenance Equipment
Leman	00051262	05-Dec-19	\$76.35	Outside Repair
Leman	00051350	20-Dec-19	\$138.52	Outside Repair
htown Wrecker Service, Inc.,	00051303	13-Dec-19	\$125.00	Towing
ntown Wrecker Service, Inc.,	00051351	20-Dec-19	\$125.00	Towing
s Networks	00051304	13-Dec-19	\$2,595.33	Telephone
elt Rentals	00051305	13-Dec-19	\$775.96	Machine Rentals
omatics Corportaion	00051306	13-Dec-19	\$46,071.00	Software Licensing
ftermarket Parts Company LLC	00051263	05-Dec-19	\$642.92	Bus Parts
ftermarket Parts Company LLC	00051307	13-Dec-19	\$4,488.07	Bus Parts
ftermarket Parts Company LLC	00051352	20-Dec-19	\$33.80	Bus Parts
of Normal	00051264	05-Dec-19	\$381.80	Utilites
ELERS	00051265	05-Dec-19	\$39.37	Property Damage
	00051308	13-Dec-19	\$295.18	Office Supplies
10110	00051353	20-Dec-19	\$470.34	Office Supplies
d States Department of Treasury	ACH	10-Dec-19	\$70,519.63	Fed Tax Payment
d States Department of Treasury on Wireless	ACH 00051265	24-Dec-19	\$67,457.81	Fed Tax Payment
- Commerce Bank	00051266	05-Dec-19	\$524.25	Mobile Data Terminals for SS
Commerce Bank	00051267 00051267	05-Dec-19 05-Dec-19	\$429.00 \$349.49	Garage Maintenance Equipment
- Commerce Bank	00051267	05-Dec-19	\$1,010.00	Support Vehicles
- Commerce Bank	00051267	05-Dec-19	\$912.87	Advertising- Employment Bus Parts- DR
- Commerce Bank	00051267	05-Dec-19	\$1,120.04	Freight
- Commerce Bank	00051267	05-Dec-19	\$1,978.25	Shop Tools
- Commerce Bank	00051267	05-Dec-19	\$369.69	Office Supplies
- Commerce Bank	00051267	05-Dec-19	\$319.96	Software Licensing
- Commerce Bank	00051267	05-Dec-19	\$153.38	Vehicle Registration
- Commerce Bank	00051267	05-Dec-19	\$135.00	Management Publications
- Commerce Bank	00051267	05-Dec-19	\$520.40	Travel & Meetings
- Commerce Bank	00051267	05-Dec-19	\$15.90	Media- Promotions
- Commerce Bank	00051267	05-Dec-19	\$58.56	Advertising- Promotions
on Service Plan (IL)	00051268	05-Dec-19	\$922.62	Vision Insurance
ts Copy Systems, Inc	00051269	05-Dec-19	\$895.79	Lease
EK Television Inc	00051309	13-Dec-19	\$200.00	Media- Promotions
LT	00051354	20-Dec-19	\$600.00	Radio Advertising
iam Masters, Inc	00051310	13-Dec-19	\$2,601.00	HVAC

Grand Total \$1,042,362.55

Bloomington Normal Public Transit

Balance Sheet

Fiscal Year: 2020 Period: 6 Dec-2019	Division: 99 Board Reports	As of: 12/31/201
001 Assets		
005 Current Assets		
100 Checking and Savings	\$8,285,532.93	
110 Accounts Receivable	(\$350,959.45)	
120 Inventory Asset - Fuel	\$53,737.33	
122 Inventory Asset - Parts	\$194,804.06	
123 Inventory Asset - Tires	\$0.00	
40 Other Current Assets	\$347,252.16	
141 Total Current Assets	\$8,530,367.03	
150 Fixed Assets	\$20,293,126.30	
190 Total Assets	\$28,823,493.33	
200 Liabilites & Equity		
205 Liabilities		
207 Accounts Payable	\$381,341.57	
210 Payroll Liabilities	\$1,237,378.29	
220 Contracts	\$0.00	
221 Due to Illinois Funds Account	\$0.00	
222 Deferred Revenue	\$142,555.43	
250 Deficit Funding Advance	\$0.00	
290 Total Liabilities	\$1,761,275.29	
298 EQUITY		
300 Fixed Asset Equity	\$12,483,532.77	
301 Unreserved Fund Equity	\$6,750,412.62	
302 Underground Petroleum Storage	\$20,000.00	
103 Total Equity	\$19,253,945.39	
05 Retained Earnings	\$7,808,272.65	
99 Total Liabilities & Equity	\$28,823,493.33	

Bloomington Normal Public Transit Income Statement With Approved Budget

From Fiscal Year: 2020	020 From Period 6	Division: 98 Operating Profit/Loss	ofit/Loss	4	Ac of 12/31/2010	
There Flored Very 2020	1	A Busido os moistra	CONTAIN		12/10/21 .10 51	2
Inru Fiscal Tear. 2		Dec-2019		Jul-2019 Dec-2019		Approved Budget
400 Operating Revenue	9					
401 Passenger Fares	S	\$58,569.84	7.47%	\$353,829.03	45.13%	\$784,000.00
403 ISU Contract Fare	ſe	\$46,325.00	8.29%	\$277,950.00	49.72%	\$559.000.00
405 Other Contract Fares	ares	\$18,325,16	13.00%	\$79,043.24	56.06%	\$141,000.00
407 Advertising Revenue	enue	\$6,530.24	4.35%	\$52,362.14	34.91%	\$150,000.00
409 Miscellaneous Revenue	tevenue	\$192.67	6.42%	\$20,247.57	674.92%	\$3,000.00
411 Total Operating Revenue	evenue	\$129,942.91	7.94%	\$783,431.98	47.86%	\$1.637.000.00
500 Operating Expenses	es					
501 Operators Wages	23	\$473,168.23	8.20%	\$2,922,596.64	50.63%	\$5,772,000.00
503 Maintenance Wages	ages	\$77,874.92	6.95%	\$464,648.75	41.49%	\$1,120,000.00
	Vages	\$76,584.54	7.52%	\$483,154.26	47.41%	\$1,019,000.00
507 Employer Payroll Tax Expense	Il Tax Expense	\$47,244.47	7.29%	\$293,282.74	45.26%	\$648,000.00
509 Retirement Plan		\$26,062.36	6.82%	\$162,916.92	42.65%	\$382,000.00
		\$118,922.39	6.77%	\$721,467.31	41.09%	\$1,756,000.00
513 Uniform Expense	au	\$1,349.16	3.65%	\$9,805.85	26.50%	\$37,000.00
	vices	\$13,149.58	4.24%	\$94,712.64	30.55%	\$310,000.00
	abor	\$7,038.52	10.20%	\$23,413.65	33.93%	\$69,000.00
2	nance Services	\$14,086.04	12.81%	\$53,319.24	48.47%	\$110,000.00
2	Sa	\$1,185.60	7.41%	\$6,169.27	38.56%	\$16,000.00
	Employee Recruiting/Testing/Temp Help	\$1,904.00	11.90%	\$5,919.86	37.00%	\$16,000.00
		\$59,976.94	5.77%	\$392,786,90	37.80%	\$1,039,000.00
		\$2,678,83	6.09%	\$13,334.55	30.31%	\$44,000.00
		\$4,400.00	4.89%	\$26,369.09	29.30%	\$90,000.00
	10	\$13,865.24	8.11%	\$108,193.49	63.27%	\$171,000.00
	& Supplies	\$5,342.28	13.13%	\$24,208.45	59,48%	\$40,700.00
	hop Tools	S2,842,44	28.42%	\$10,594.37	105.94%	\$10,000.00
2)	ffice Supplies	\$30,808.74	15.48%	\$125,324.42	62.98%	\$199,000.00
		\$12,308.80	8.86%	\$49,953.94	35.94%	\$139,000.00
2	Ince	\$25,314.53	6.33%	\$179,742.74	44.94%	\$400,000.00
	ons/Fees	\$9,226.00	17.74%	\$33,020.88	63.50%	\$52,000.00
549 Printing/Marketing/Training	ig/Training	\$14,497.36	5.21%	\$87,517.72	31.48%	\$278,000.00
560 Total Operating Expenses	penses	\$1,039,830.97	7.58%	\$6,292,453.68	45.87%	\$13.717.700.00
6	Ice					
	Operating Deficit Before Subsidies and Grants	(\$909,888.06)	7.53%	(\$5,509,021.70)	45.60%	(\$12,080,700.00)
	City of Bloomington Operating Assistance	\$50,833.33	8.33%	\$304,999.98	50.00%	\$610,000.00
	Town of Normal Operating Assitance	\$32,500.00	8.33%	\$195,000.00	50.00%	\$390,000.00
	Illinois Downstate Operating Assistance	\$667,250.00	7.56%	\$4,049,696,00	45.86%	\$8,830,000.00
590 FTA 5307 Operating Assistance	ting Assistance	\$143,652.00	6.78%	\$889,191.00	41.98%	\$2,118,000.00
600 Total Operating Assistance	sistance	\$894,235.33	7,48%	\$5,438,886.98	45.52%	\$11,948,000.00
1/22/2020 8:03:16 AM						

Page 1 of 1

1/22/2020 8:03:16 AM

Financial Reports

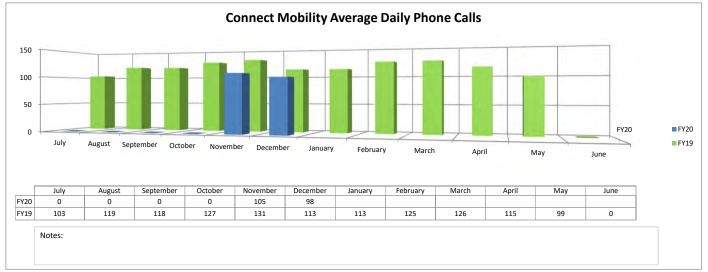




Operations Reports





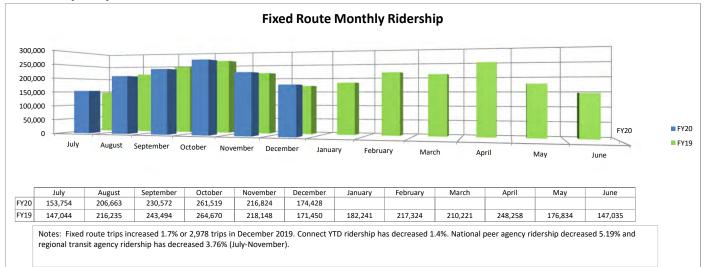


Maintenance Reports

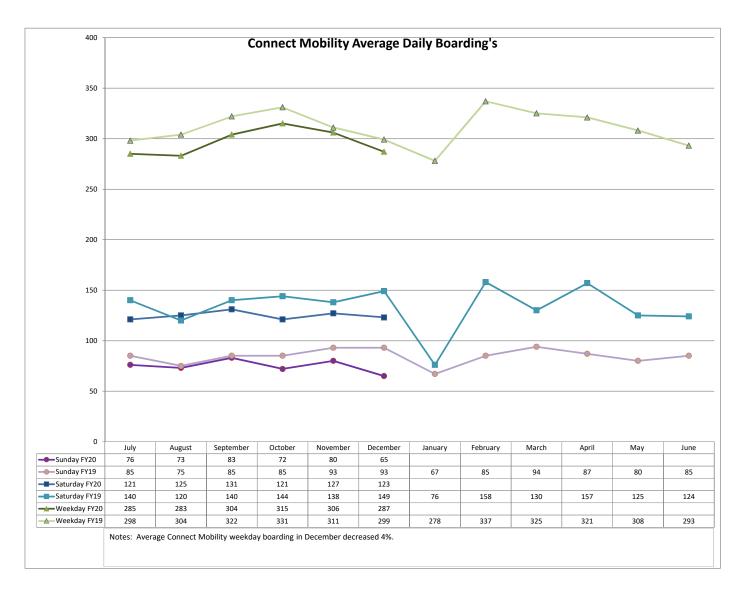


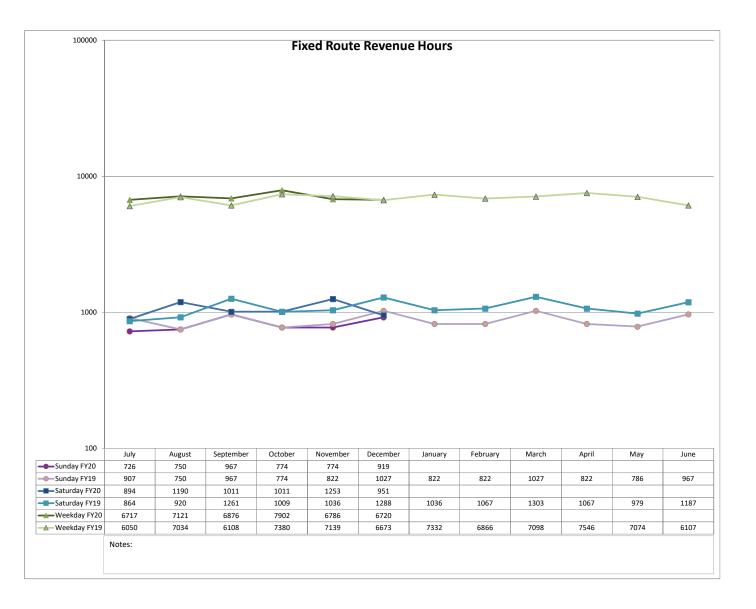


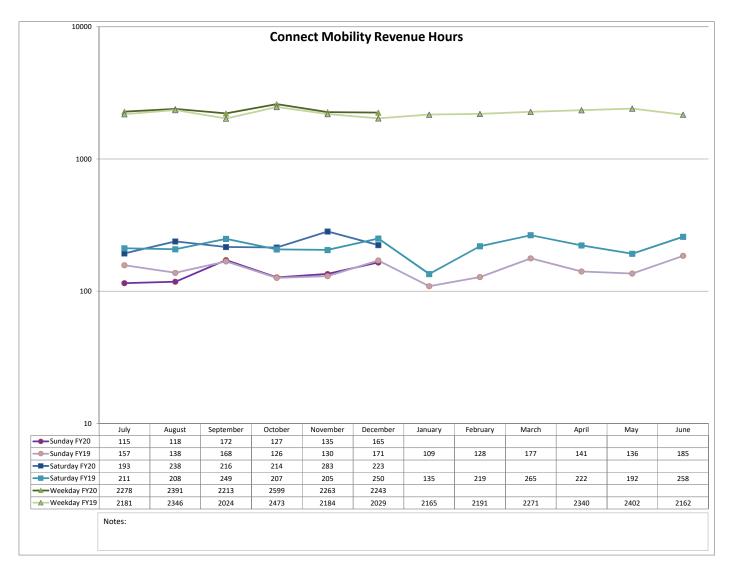
Ridership Reports



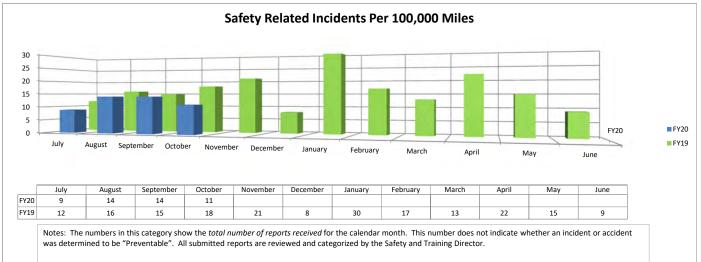


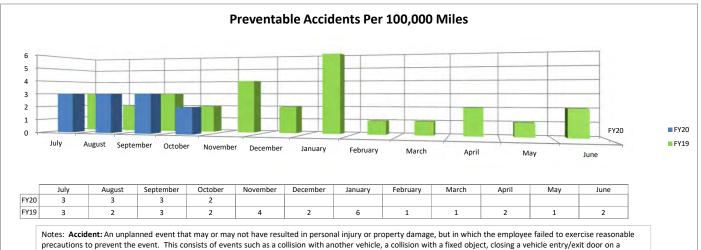




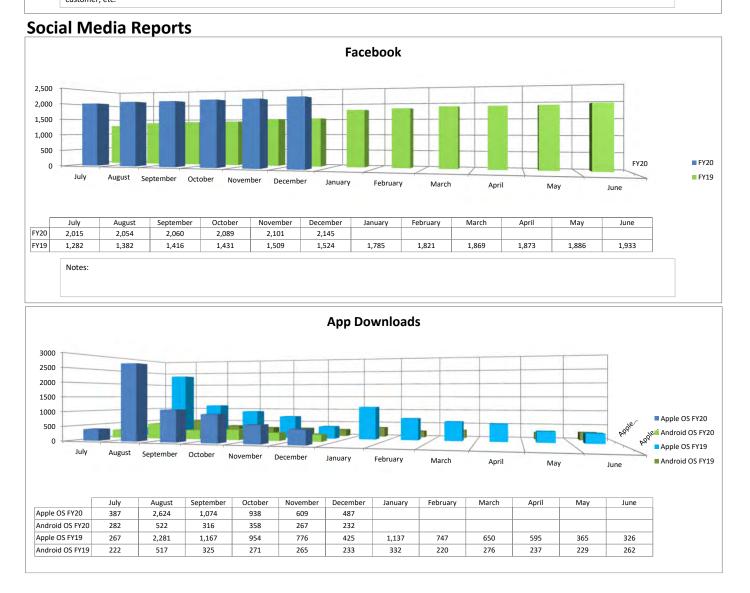


Safety Reports

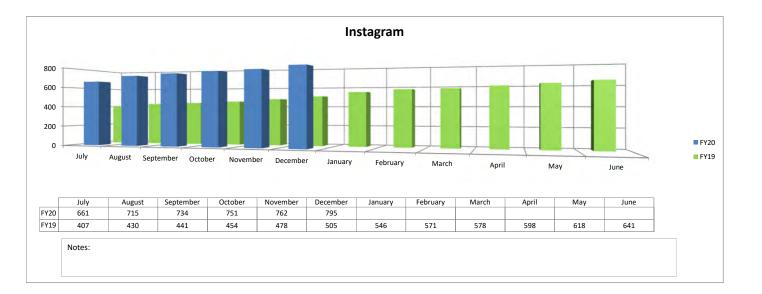




precautions to prev customer, etc.









Statistics	Dec 19				Dec 18				% Change			
	Customers	Revenue Miles	Revenue Hours	Boardings per Revenue Hour	Customers	Revenue Miles	Revenue Hours	Boardings per Revenue Hour	Customers	Revenue Miles	Revenue Hours	Boardings per Revenue Hour
Connect Transit												
Green	22,053	7,881	803	27.48	20,930	7,846	798	26.23	5.4%	0.4%	0.6%	4.8%
Red	27,026	14,554	1,356	19.93	26,945	14,651	1,365	19.74	0.3%	-0.7%	-0.7%	۵ 1.0 %
Lime	25,007	17,073	1,395	17.93	26,235	17,207	1,404	18.68	-4.7%	-0.8%	-0.7%	-4.0%
Aqua	6,831	2,756	197	34.65	7,135	2,750	197	36.28	-4.3%	0.2%	0.2%	-4.5%
Orange	4,160	4,846	371	11.23	4,440	4,847	370	12.00	-6.3%	0.0%	0.1%	-6.4%
Gold	5,167	5,195	427	12.09	5,770	4,798	395	14.61	-10.5%	8.3%	8.2%	-17.2%
Purple	11,115	10,929	750	14.83	10,405	10,888	747	13.94	6.8%	0.4%	0.4%	6.4%
Blue	4,320	4,396	385	11.23	4,090	4,380	383	10.67	5.6%	0.4%	0.3%	5.3%
Brown	4,387	4,085	356	12.32	4,070	4,111	358	11.36	7.8%	-0.6%	-0.6%	8.5%
Tan	4,362	5,985	485	8.99	4,060	5,973	484	8.39	7.4%	0.2%	0.2%	6 7.2%
Pink	9,601	4,778	377	25.50	5,935	4,347	380	15.62	61.8%	9.9%	-0.9%	63.3%
Yellow	10,829	6,962	486	22.31	11,715	7,070	493	23.76	-7.6%	-1.5%	-1.5%	6.1%
Olive	-	-	-		3,255	4,347	430	7.57	-100.0%	-100.0%	-100.0%	6
Redbird	27,883	3,522	319	87.41	29,955	5,723	554	54.07	-6.9%	-38.5%	-42.4%	61.7%
Silver	7,311	7,296	575	12.73	6,510	7,254	573	11.37	12.3%	0.6%	0.3%	ő 11.9 %
Eastview	-											
Red Express	2,137	2,128	166	12.88								
Lime Express	2,241	2,039	145	15.43								
Total Fixed Route	174,428	104,425	8,590	20.31	171,450	106,193	8,931	19.20	1.7%	-1.7%	-3.8%	5.8%
Demand Response												
Connect Mobility	6,172	30,669	2,630	2.61	7,203	28,691	2,450	2.94	-14.3%	6.9%	7.3%	-11.3%
Medicaid	685											
Total Demand Response	6,857	30,669	2,630	2.61	7,203	28,691	2,450	2.94	-4.8%	6.9%	7.3%	5 - 11.3 %
SYSTEM TOTALS	181,285	135,094	11,220	16.16	178,653	134,884	11,381	15.70	1.5%	0.2%	-1.4%	2.9 %



Statistics	YTD 20				YTD 19				% Change			
	Customers	Revenue Miles	Revenue Hours	Boardings per Revenue Hour	Customers	Revenue Miles	Revenue Hours	Boardings per Revenue Hour	Customers	Revenue Miles	Revenue Hours	Boardings per Revenue Hour
Connect Transit												
Green	154,619	48,712	4,961	31.17	143,011	48,955	4,878	29.32	8.1	-0.5%	1.7%	6.3%
Red	179,258	88,932	8,238	21.76	180,295	87,220	8,115	22.22	-0.6	% 2.0%	1.5%	6 -2.1%
Lime	164,017	105,760	8,477	19.35	180,239	102,493	8,354	21.58	-9.0	% 3.2%	1.5%	-10.3%
Aqua	43,958	16,992	1,201	36.61	49,547	16,892	1,199	41.31	-11.3	% 0.6%	0.1%	-11.4%
Orange	27,329	29,871	2,257	12.11	29,145	29,633	2,254	12.93	-6.2	% 0.8%	0.1%	6.3%
Gold	33,268	31,006	2,592	12.83	38,106	30,782	2,530	15.06	-12.7	% 0.7%	2.5%	-14.8%
Purple	72,857	67,068	4,564	15.97	73,032	66,539	4,558	16.02	-0.2	% 0.8%	0.1%	6 -0.4%
Blue	31,430	26,759	2,342	13.42	28,029	27,098	2,339	11.98	12.1	-1.3%	0.1%	6 12.0%
Brown	29,652	24,782	2,160	13.73	29,613	26,575	2,317	12.78	0.1	-6.7%	-6.8%	6 7.4%
Tan	31,314	36,190	2,933	10.68	32,988	39,635	3,212	10.27	-5.1		-8.7%	4.0%
Pink	62,903	29,280	2,309	27.25	40,846	26,343	2,304	17.73	54.0	% 11.1%	0.2%	6 53.7%
Yellow	90,449	45,300	3,159	28.63	96,014	45,482	3,173	30.26	-5.8	% -0.4%	-0.4%	6 -5.4%
Olive	-	-	-		23,613	26,215	2,593	9.11	-100.0	-100.0%	-100.0%	ó
Redbird	247,814	31,164	2,874	86.23	270,898	32,014	2,991	90.56	-8.5	% -2.7%	-3.9%	-4.8%
Silver	44,504	43,915	3,500	12.72	45,449	44,295	3,495	13.00	-2.1	% -0.9%	0.1%	6 -2.2%
Eastview	-	-	-		216	501	48	4.50	-100.0	-100.0%	-100.0%	5
Red Express	15,448	13,107	1,022	15.12	-	-	-					
Lime Express	14,942	12,555	894	16.71	-	-	-					
Total Fixed Route	1,243,760	651,393	53,481	23.26	1,261,041	650,673	54,360	23.20	-1.4	% 0.1%	-1.6%	6 0.3%
Demand Response												1
Connect Mobility	39,939	191,487	16,183	2.67	45,556	188,440	15,514	2.94	-12.3	% 1.6%	4.3%	-9.0%
Medicaid	3,297											
Total Demand Response	43,236	191,487	16,183	2.67	45,556	188,440	15,514	2.94	-5.1	% 1.6%	4.3%	· -9.0%
SYSTEM TOTALS	1,286,996	842,880	69,664	18.47	1,306,597	839,113	69,874	18.70	-1.5	% 0.4%	-0.3%	6 -1.2%



Federal Report

Prepared by Cardinal Infrastructure Connect Transit – January 28, 2020 Board Meeting

FY 2021 Appropriations

Fiscal Year (FY) 2021 appropriations request submission forms are being released by congressional offices. The deadline to make submissions is March 13th, 2020. The request should include information on the specific program, funding level requested, as well as draft report and bill language. It is helpful to provide information on the program's impact on local infrastructure or economic development, what jobs are created or supported by the program, the program impact on the environment, and any additional persuasive information.

FAST Act Reauthorization

From what we have heard, House Transportation and Infrastructure Committee Chairman DeFazio (D-OR) will release a framework for the surface transportation reauthorization bill this month. It is likely that a bill will be released in February with the hope that a House vote will take place before May.

With 2020 being an election year, it will be challenging to pass significant legislation. There are a number of priorities contending for Congress' attention, including but not limited to: appropriations, defense authorization, data privacy legislation, tax extenders/cuts package, election security legislation, and a possible infrastructure bill.

Low-No Grant Program

The Federal Transit Administration (FTA) released its notice of funding opportunity (NOFO) for \$130 million under the FY 2020 Low or No Emission (Low-No) grant program. Applications are due by 11:59 pm ET on March 17, 2020.

The NOFO differs from the FY 2019 solicitation by encouraging "innovative technologies or practices in support of FTA's Accelerating Innovative Mobility (AIM) initiative," which includes "integrated fare payments systems...[or]...advancements to propulsion systems." Innovation is also defined as new "operational models, financial or procurement arrangements, or value capture."

The Buy America increase for 2020 and beyond is noted in the NOFO, with the "cost of components and subcomponents produced in the [U.S.] must be more than 70% of the cost of all components. Under the 2020 Further Consolidated Appropriations Act, applicants "may submit applications that include partnerships with other entities that intend to participate in the implementation of the project." As was provided in the FY 2019 notice, this NOFO also gives additional consideration to projects that propose a larger local cost share.

Infrastructure Bill

Speaker Nancy Pelosi announced that House Democrats will release a comprehensive infrastructure package this month. Speaker Pelosi stated, "When we come back, that first week, we will be rolling out our infrastructure legislation, the work of more than one committee, but led by the [Transportation and Infrastructure] Committee, Peter DeFazio. It is, it's pretty exciting, it is something we talked about during the campaign. It is something that the President talked about as a priority during the campaign."

House leadership hopes to pass an infrastructure bill out of the Transportation and Infrastructure Committee this spring, in hopes of having a vote by the full chamber over the summer. The House will need to reconcile this forthcoming legislation with the America's Transportation Infrastructure Act (S. 2302), which was passed by the Senate Environment and Public Works Committee in August 2019. That bill still needs to be combined with forthcoming titles from the other authorizing committees.

The bipartisan Congressional working group, the Problem Solvers Caucus released a report in May 2019 offering suggestions on infrastructure. The report calls for indexing and modernizing the gas tax. It also includes expanding financing options, incentivizing states to adopt public-private partnership enabling legislation, and streamlining permitting processes.

Also, in February 2018, House Democrats released a broad infrastructure proposal that would result in \$1 trillion federal investment. In March 2018, Senate Democrats released a similarly sized investment in infrastructure which includes a breakdown of how that money will be distributed.

According to Roll Call, House Majority Leader Steny Hoyer said, "We're gonna have to figure out how to pay for it on our own...that'll be tough, but we're going to work on that. And I'm hopeful that we'll do that relatively early in the year, certainly before May."

FY 2021 Administration Budget

President Trump plans to send his budget request to Congress on February 10th. The vast majority of the President's budget request is largely dismissed by Congress. For the first time since President Trump took office, administration officials are able to craft the budget request with spending levels for the fiscal year since the President signed FY 2020 appropriation bills last month. Full funding for the entire federal government wasn't signed into law until mid-February last year.

The 2021 budget request could include information on the Administration's surface transportation reauthorization priorities. In November 2019, the Heritage Foundation released a report, "Improving Surface Transportation Through Federalism." Using history as our guide, many of these principles and recommendations could find themselves in the President's 2021 budget request to Congress.

Specific policy changes the Heritage Foundation propose include:

- Eliminating funding for diversions from the highway trust fund (HTF).
- Winding down the Surface Transportation Block Grant Program.
- Ending HTF eligibility for roads other than interstate highways and military base connectors in the Strategic Highway Network.
- Ending HTF eligibility for new highways.
- Reducing remaining HTF budget authority and the federal gas tax over time, such that the HTF has sustained balance.
- Cutting federal red tape on HTF projects.

The following is also included in the report:

• Devolving power back to state and local governments would improve the speed and value of surface transportation spending, enhance policy flexibility, and improve transparency and accountability for the public.

- An increasing use of resources from federal taxpayers toward purely local projects has damaged the functioning of all levels of government.
- From a perspective of policy and equity, taxing automobile users to pay for subways and buses is puzzling.
- Federal taxpayers should not pay for states and cities to switch away from diesel-fueled buses, trucks, and boats—nor should they pay for installing alternative fuel infrastructure.
- Electronic tolling is an ideal way to pay for roads, whether public or private.

Accelerating Innovative Mobility

FTA Acting Administrator Jane Williams announced the upcoming notice of funding opportunity for the Accelerating Innovative Mobility (AIM) initiative. The AIM initiative, according to the FTA's press release, "encourages innovation throughout the industry by promoting forward-thinking approaches to improve transit system design, service, and financing." The \$11 million challenge will "help transit agencies experiment with new ways of doing business, such as exploring new service models that provide more efficient and frequent service."

Zero Emission Buses and Infrastructure

Senator Catherine Cortez Masto (D-NV), a member of the Senate Banking Committee, sent letters to APTA and AASHTO, among other stakeholders (Apple, Google, Uber, Lyft) to discuss their respective roles in lowering transportation emissions.

The APTA/AASHTO letter specifically requests feedback on:

- How can federal policy best support efforts by state DOTs and transit operators in ensuring adequate infrastructure for ZEVs exists?
- What challenges do state DOTs or transit operators face when coordinating efforts across state lines?
- How are your member departments and operators working with local utilities, energy providers, and charging companies to address these challenges?
- Are there federally imposed direct, or indirect, barriers to building out charging and refueling infrastructure that would be useful to reexamine?
- Would an overarching federal strategy be useful for departments in setting ZEV attainment goals?

CLEAN Future Act

The House Energy and Commerce Democrats released a framework for climate change action they say will put the country on the path to 100 percent clean energy by 2050. Lawmakers say they plan to introduce a bill, The CLEAN Future Act, later this month, while acknowledging the likelihood Senate Majority Leader McConnell won't bring such legislation for a Senate vote.

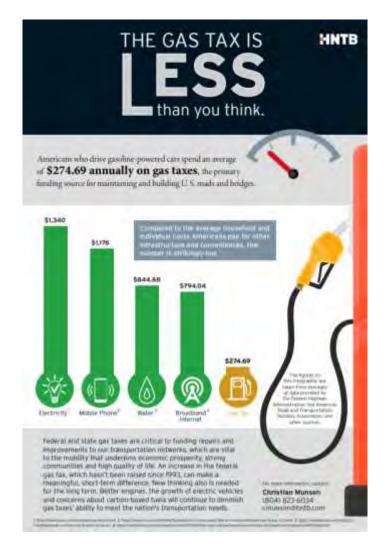
With respect to the transportation portion of the proposed legislative action:

The draft legislation reduces transportation emissions, the largest source of GHG emissions, by improving vehicle efficiency, accelerating the transition to low- to zero-carbon fuels and building the infrastructure needed for a clean transportation system. The bill directs EPA to set new, increasingly stringent greenhouse gas emission standards for light-, medium-, and heavy-duty vehicles, including

non-road modes of transportation. It further requires year-over-year improvements to those standards – and that the level of the standards be set in accordance with the path to net-zero emissions by 2050.

Federal gas tax

In an effort to advocate on a federal gas tax increase, HNTB released an infographic comparing federal gas tax expenditure over the year versus "other utilities". HNTB's press release provides: "On average, American drivers pay just \$274.69 annually in gas taxes (federal + state taxes) at the pump, the primary source of funding for the upkeep and improvement of U.S. roads and bridges. Compared to other critical public services, the cost for their transportation systems lags far behind...Transportation is a utility and should be viewed as such."



\bigcirc	
conne	
TRANS	IT
January 28, 20	20 MEMO
TO:	Board of Trustees
FROM:	Cassie Mosier, Procurement Manager
Subject:	Recommendation to Amend Contract with Keith Engineering for Solar Array and Electrical Infrastructure

RECOMMENDATION: Authorize the General Manager to Amend the contract for a additional \$28,040.

BACKGROUND: Connect Transit has a contract with Keith Engineering Design for solar and electrical infrastructure at the Connect Transit facility. An amendment is needed for additional engineering to ensure accurate and cost-effective infrastructure.

DISCUSSION:

The amendment is to re-design the original project including the following

- 1. Move all equipment in the bus storage /maintenance building from the east side of the building to the west side of the building.
- 2. Provide design to provide a second service entrance on the west side of the building to serve only the solar/PV system and bus charging distribution equipment.
- 3. Provide design to detail an enclosure around the equipment.
- 4. Engage a structural engineer, a civil engineer and an architect for services on the addition.

FINANCIAL IMPACT: The amended contract will be \$28,040. This cost will be paid out of the local capital account.

\mathbf{C}	
conne	СТ
TRANS	IT
January 28, 20	MEMO 020
TO:	Board of Trustees
FROM:	Cassie Mosier, Procurement Manager
Subject:	Recommendation to Amend RFP 19-01 for Bus Stop Improvement Plan: Site Design

RECOMMENDATION: Authorize the General Manager to amend the contract for approximately 70 additional stops for site design.

BACKGROUND: Connect Transit Board of Trustees awarded a contract to Lewis, Yockey, & Brown in April 2019. Staff conducted a formal procurement process when recommending Lewis, Yockey Brown a three year contract for bus stop site design.

DISCUSSION: Lewis, Yockey & Brown, Inc has a long-standing history in Bloomington-Normal and has worked with Connect Transit, Illinois State University, City of Bloomington, and the Town of Normal on numerous projects. Connect Transit would like to extend the number of stops and keep the original contract term of three (3) years.

FINANCIAL IMPACT: The cost will not exceed \$140,000 for an additional seventy (70) stops. The funding for this contract will be paid from local capital funds.