

Due to the COVID-19 Pandemic Connect Transit Trustees may remotely participate in this meeting. Connect Transit will read public comments received in writing which were received two (2) hours prior to the meeting. Written comments may be submitted via mail, email, or in-person. Comments sent via email should be sent to: <a href="mailto:trustees@connect-transit.com">trustees@connect-transit.com</a>. The meeting will be <a href="mailto:limited to ten (10) individuals in the room at a time due to the coronavirus pandemic and individuals attending will be required to be <a href="mailto:six (6)">six (6)</a> feet apart. Persons attending the meeting in-person will be given an opportunity to offer public comment. If you are experiencing COVID-19 symptoms, please no not attend the meeting. <a href="mailto:Persons attending in person are asked to wear a face covering">person are asked to wear a face covering</a>.

## **AGENDA**

Virtual Meeting of the Connect Transit Board of Trustees
October 27, 2020 — 4:30 P.M.
351 Wylie Drive — Training Room
Normal, Illinois 61761

- A. Call to Order
- B. Roll Call
- C. Pledge of Allegiance
- D. Public Comments
- E. Consent Agenda (Rollcall Vote)
  - 1. Approval of Minutes of September 22, 2020 Board Meeting
  - 2. Disbursements for the month of September 2020
  - 3. Monthly Statistical Report for September 2020
  - 4. Cardinal Infrastructure Federal Report (Addendum)
- F. New Business
  - 1. Financial Audit Presentation from CliftonLarsonAllen LLP
  - 2. Recommendation for Continued Suspension of Fares (Rollcall Vote)
  - 3. Recommendation for Authorized Signatories (Rollcall Vote)
  - 4. Recommendation for Adoption of Agency Safety Plan (Rollcall Vote)
  - 5. Board Recommendation for Interim General Manager Contract (Rollcall Vote)
- G. General Manager's Report
  - 1. Update on Connect Transit Website Redesign
  - 2. Update on Better Bus Stops Campaign
- H. Executive Session 5 ILCS 120/2(c)(1) Personnel Matters
- I. Trustee's Comments
- J. Adjournment



## September 2020

Financial and Statistical Reports

351 Wylie Drive | Normal, Illinois 61761 | connect-transit.com | info@connect-transit.com | 309.828.9833



## Connect Transit Cash Disbursement Report September 2020

Name	Check Number	Date	Amount	Description
AT.U CO.P.E	00052528	11-Sep-20	\$125.81	Payroll Deduction
4-1 Haney Plumbing	00052588	25-Sep-20	\$450.00	Plumbing
ABC Bus Companies	00052529	11-Sep-20	\$1,273.33	Bus Parts
ABC Bus Companies	00052589	25-Sep-20	\$2,932.31	Bus Parts
Ace-Hi Glass Co.	00052530	11-Sep-20	\$3,414.60	Gass
Ace-Hi Glass Co.	00052590	25-Sep-20	\$992.22	Gass
Advance Auto Parts	00052531	11-Sep-20	\$494.57	Maintenance Supplies
Advance Auto Parts	00052591	25-Sep-20	\$349.90	Maintenance Supplies
Airgas USA, LLC	00052592	25-Sep-20	\$170.46	Welding Supplies
Amalgamated Transit Union Local 752	00052532	11-Sep-20	\$6,285.70	Payroll Deduction
Amazon Capital Service	00052533	11-Sep-20	\$164.99	Office Supplies
Amazon Capital Service	00052593	25-Sep-20	\$1,195.26	Office Supplies/Garage Equip
ncel, Glink, Diamond, Bush, DiCanni &	00052594	25-Sep-20	\$454.14	Legal Service
vamark Uniform Services	00052534	11-Sep-20	\$546.44	Geaning Uniforms & Rugs
Aramark Uniform Services	00052595	25-Sep-20	\$546.44	Geaning Uniforms & Rugs
Assurance Agency, Ltd.	00052596	25-Sep-20	\$98,996.00	Insurance
Sirkey's Farm Store, Inc	00052597	25-Sep-20	\$492.00	Bus Parts
Blue Cross and Blue Shield of Illinois	00052598	25-Sep-20	\$115,945.95	Insurance
Blue Springs, Inc	00052599	25-Sep-20	\$340.00	Portabale Restroom
ardinal Infrastructure	00052535	11-Sep-20	\$6,000.00	Consulting
ardinal Infrastructure	00052600	25-Sep-20	\$6,000.00	Consulting
arlson Sding & Construction	00052601	25-Sep-20	\$250.00	Building Maintenance
Central Illinois Trucks Inc.	00052536	11-Sep-20	\$1,000.04	Bus Parts
Dentral Illinois Trucks Inc.	00052602	25-Sep-20	\$1,353.79	Bus Parts
Intas	00052603	25-Sep-20	\$447.60	Building Maintenance
Ity of Bloomington	00052537	11-Sep-20	\$126.63	Utilities
Jark Baird Smith, LLP	00052538	11-Sep-20	\$1,445.00	Legal Service
Zean Exhaust Specialist	00052539	11-Sep-20	\$3,481.16	Outside Services
Jean Exhaust Specialist	00052604	25-Sep-20	\$1,407.48	Outside Services
Dement Communications	00052605	25-Sep-20	\$474.74	Printed Materials
JiftonLarsonAllen ШР	00052540	11-Sep-20	\$5,700.00	Audit Services
commerce Bank	ACH	10-Sep-20	\$102.45	Service Charge
orn Belt Energy Corp.	00052606	25-Sep-20	\$3,932.67	Utilities
cornerstone Government Affairs	00052607	25-Sep-20	\$3,333.33	
Frown Lift Trucks-735	00052541	11-Sep-20	\$975.38	Consulting
Cummins Crosspoint	00052542	11-Sep-20		Garage Equipment Repair
Limmins Crosspoint	00052608		\$905.18 \$164.10	Bus Parts
umulus Media	00052609	25-Sep-20 25-Sep-20	\$164.10	Bus Parts
Justom Wash One, Inc	00052543	27 A 1942 2 2000	\$650.00	Radio Advertising
ell Marketing, LP.		11-Sep-20	\$1,331.81	Garage Equipment Repair
ish Network	00052610	25-Sep-20	\$11,390.85	Computer Equipment
	00052611	25-Sep-20	\$107.04	Television Service
on Owen Tire Service, Inc.	00052544	11-Sep-20	\$240.00	Bus Parts
on Owen Tire Service, Inc.	00052612	25-Sep-20	\$332.79	Bus Parts
vergreen FS	00052545	11-Sep-20	\$1,385.20	Fuel
vergreen FS	00052613	25-Sep-20	\$1,399.22	Fuel
arnsworth Group, Inc	00052546	11-Sep-20	\$24,188.90	Consulting

Fastenal Company	00052547	11-Sep-20	\$2.72	Bus Parts
Fastenal Company	00052614	25-Sep-20	\$7.99	Bus Parts
Fasteners Etc.	00052615	25-Sep-20	\$1,772.05	Maintenance Supplies
Frontier	00052548	11-Sep-20	\$47.39	Telephone
Frontier	00052616	25-Sep-20	\$57.11	Telephone
G& GMachine Shop Inc	00052617	25-Sep-20	\$3,810.04	Outside Services
Genfare	00052618	25-Sep-20	\$670.65	Software and Hardware
Gllig LLC	00052549	11-Sep-20	\$844.44	Bus Parts
Gillig LLC	00052619	25-Sep-20	\$1,044.02	Bus Parts
Granicus, Inc	00052620	25-Sep-20	\$4,910.00	Website
Great Plains Media	00052550	11-Sep-20	\$1,500.00	Radio Advertising
ICMA 457 Retirement Trust	ACH	10-Sep-20	\$29,303.69	Payroll Deduction
ICMA 457 Retirement Trust	ACH	25-Sep-20	\$27,498.67	Payroll Deduction
Illinois Department of Revenue	00052551	11-Sep-20	\$12,834.38	Payroll Deduction
Illinois Department of Revenue	00052621	25-Sep-20	\$12,385.43	Payroll Deduction
Illinois Oil Marketing Equipment, Inc.	00052552	11-Sep-20	\$1,448.98	Fuel Station
Illinois Portable Toilets, Inc	00052553	11-Sep-20	\$2,112.50	Portable Toilets
Illinois Portable Toilets, Inc	00052622	25-Sep-20	\$585.00	Portable Toilets
Illinois State Disbursement Unit	00052554	11-Sep-20	\$429.74	Payroll Deduction
Illinois State Disbursement Unit	00052623	25-Sep-20	\$491.66	Payroll Deduction
Indiana State Collection Unit (INSCCU)	00052555	11-Sep-20	\$70.00	Payroll Deduction
Indiana State Collection Unit (INSCOU)	00052624	25-Sep-20	\$70.00	Payroll Deduction
Interstate Batteries of Mid-Illinois	00052556	11-Sep-20	\$855.80	Bus Parts
JII Kallestad	00052527	03-Sep-20	\$244.04	Property Damage
John Born	00052625	25-Sep-20	\$48.93	Uniform Reimbursement
Ken Koester	00052557	11-Sep-20	\$119.59	Uniform Reimbursement
Ken's Oil Service, Inc	00052558	11-Sep-20	\$18,418.90	Fuel, Oil, Lubricants
Ken's Oil Service, Inc	00052626	25-Sep-20	\$34,039.34	Fuel, Oil, Lubricants
Kirby Risk Corporation	00052559	11-Sep-20	\$283.80	Bus Parts
Kirby Risk Corporation	00052627	25-Sep-20	\$183.00	Bus Parts
Kirk's Automotive, Inc	00052560	11-Sep-20	\$925.00	Bus Parts
Marsha L Combs-Skinner	00052561	11-Sep-20	\$673.85	
Marsha L Combs-Skinner	00052628	25-Sep-20	\$673.85 \$673.85	Payroll Deduction
McLean County Collector	00052525	•		Payroll Deduction
Michelin North America, Inc	00052562	11-Sep-20	\$259.57	Property Tax
Midwest Transit Equipment, Inc.	00052563	11-Sep-20	\$4,085.26	Tires
Miller and Steeno, PC		11-Sep-20	\$77.22	Bus Parts
	00052564	11-Sep-20	\$363.75	Payroll Deduction
Miller Janitor Supply	00052565	11-Sep-20	\$193.06	Maintenance Supplies
Miller Janitor Supply	00052629	25-Sep-20	\$509.55	Maintenance Supplies
Minerva Promotions	00052566	11-Sep-20	\$443.25	Uniforms
Mohawk Mfg. & Supply Co.	00052567	11-Sep-20	\$116.00	Bus Parts
Morris Avenue Garage	00052630	25-Sep-20	\$315.00	Vehide Inspection
Motion Industries, Inc.	00052568	11-Sep-20	\$142.65	Bus Parts
Motion Industries, Inc.	00052631	25-Sep-20	\$140.49	Bus Parts
NAACP Bloomington/Normal Branch	00052569	11-Sep-20	\$75.00	Promotions
Napa Auto Parts	00052632	25-Sep-20	\$88.06	Bus Parts
Neuhoff Media	00052570	11-Sep-20	\$1,650.00	Advertising
Norman Blison	00052633	25-Sep-20	\$122.97	Uniform Reimbursement
Orkin Pest Control	00052571	11-Sep-20	\$566.41	Pest Control
OSF Occupational Health	00052572	11-Sep-20	\$369.00	Drug Testing
Payroll	ACH	10-Sep-20	\$197,386.08	
		24-Sep-20		

Personal Finance Company LLC	00052634	25-Sep-20	\$80.00	Payroll Deduction
Petty Cash	00052635	25-Sep-20	\$10.00	Reimbursement
QF Financial Services, Inc	00052574	11-Sep-20	\$245.85	Payroll Deduction
QF Financial Services, Inc	00052636	25-Sep-20	\$224.13	Payroll Deduction
Republic Services # 368	00052575	11-Sep-20	\$247.01	Garbage Disposal
Roy Lyons	00052576	11-Sep-20	\$42.80	Uniforms
Safety-Kleen Systems, Inc	00052637	25-Sep-20	\$3,610.66	Materials and Supplies
Safetylane Equipment Corp.	00052577	11-Sep-20	\$861.90	Garage Equipment Repair
Shawn Brown	00052578	11-Sep-20	\$38.03	Uniform Reimbursement
Smart Growth America	00052638	25-Sep-20	\$48,265.00	Consulting
Southtown Wrecker Service, Inc.,	00052639	25-Sep-20	\$187.50	Towing
Stratus Networks	00052579	11-Sep-20	\$2,471.27	Internet
Supreme Radio Communications, Inc	00052580	11-Sep-20	\$362.56	Radio Maintenance
The Aftermarket Parts Company LLC	00052581	11-Sep-20	\$2,029.01	Bus Parts
The Aftermarket Parts Company LLC	00052640	25-Sep-20	\$6,716.73	Bus Parts
Thermo King Quad Otties, Inc.	00052641	25-Sep-20	\$1,677.68	Bus Parts
TRAVELERS	00052582	11-Sep-20	\$257.84	Deductible
Uline	00052583	11-Sep-20	\$848.42	Office Supplies
United State Treasury	ACH	01-Sep-20	\$70,291.40	Federal Tax Payment
United State Treasury	ACH	15-Sep-20	\$70,627.15	Federal Tax Payment
United State Treasury	ACH	30-Sep-20	\$67,524.09	Federal Tax Payment
Verizon Wireless	00052584	11-Sep-20	\$1,416.16	Mobile Data Terminals for SS
Vision Service Plan (IL)	00052642	25-Sep-20	\$1,023.36	Vision Insurance
Watts Copy Systems, Inc	00052643	25-Sep-20	\$760.39	Lease
WEK Television Inc	00052585	11-Sep-20	\$200.00	Advertising
WGLT	00052586	11-Sep-20	\$600.00	Radio Advertising

Grand Total \$1,157,350.52

## Bloomington Normal Public Transit Balance Sheet

Fiscal Year: 2021 Period: 3 Sep-2020	Division: 99 Board Reports	As of: 9/30/2020
Assets		
Current Assets		
Checking and Savings	\$5,151,037.33 .	
Accounts Receivable	\$3,244,993.84	
Inventory Asset - Fuel	\$76,496.84	
Inventory Asset - Parts	\$190,189.95	
Inventory Asset - Tires	\$0.00	
Other Current Assets	\$416,921.24	
Total Current Assets	\$9,079,639.20	
Fixed Assets	\$19,028,677.29	
Total Assets	\$28,108,316.49	
Liabilites & Equity		
Liabilities		
Accounts Payable	\$204,122.55	
Payroll Liabilities	\$1,592,314.81	
Contracts	\$0.00	
Due to Illinois Funds Account	\$0.00	
Deferred Revenue	\$166,178.83	
Deficit Funding Advance	\$0.00	
Total Liabilities	\$1,962,616.19	
EQUITY		
Fixed Asset Equity	\$12,483,532.77	
Unreserved Fund Equity	\$6,750,412.62	
Underground Petroleum Storage	\$20,000.00	
,		
Total Equity	\$19,253,945.39	
Retained Earnings	\$6,891,754.91	
Total Liabilities & Equity	\$28,108,316.49	

## **Bloomington Normal Public Transit**

# Income Statement With Approved Budget

Sep-2020	From Fiscal Year: 2021 From Period 3	Division: 98 Operating Profit/Loss	SSO	Ä	As of: 9/30/2020	
Sep-2020         Sep-2020         Approve           \$6,479.44         4,47%         \$144,544.00         24,22%         \$6,479.44         \$14,778.00         \$144,544.00         \$24,22%         \$6,479.44         \$14,77%         \$144,544.00         \$24,22%         \$15,838.44         \$14,77%         \$144,544.00         \$24,22%         \$15,838.44         \$14,77%         \$144,544.00         \$24,22%         \$15,838.44         \$14,77%         \$144,644.89         \$141,647%	2021 Thru Period		}			· ·
\$6.479.40 \$6.479.44 \$7,780.00 \$1.00	non Lellon	Sep-2020		Jul-2020 Sep-2020		Approved Budget
\$6,479.4 4,47% \$16,385.4 1161% \$2,299. \$9  \$6,479.4 4,47% \$16,385.4 1161% \$2,299. \$9  \$6,479.4 4,47% \$16,385.4 1161% \$2,299. \$9  \$22,484.35 5,759.00 5,06% \$20,053.33 13.7% \$1,299. \$9  \$22,484.35 6,70% \$1,70% \$1,156,003.99 \$1,136% \$1,156,003.99 \$1,136% \$1,156,003.99 \$1,136% \$1,1	Operating Revenue					
\$64,178.00 8.10% \$14,635.44 11.61% \$16,835.44 11.61% \$16,835.44 11.61% \$16,835.44 11.61% \$15,835.44 11.61% \$1,835.44 11.61% \$	Passenger Fares	\$0.00	%00.0	\$0.00	0.00%	\$782,000.00
Sig A799 44         4477%         \$16,855.44         11,11%         \$16,855.44         11,11%         \$18,855.44         \$11,11%         \$18,855.44         \$11,11%         \$18,97%         \$15,855.44         \$11,11%         \$13,77%         \$13,77%         \$13,77%         \$13,77%         \$13,77%         \$13,77%         \$13,77%         \$13,77%         \$13,77%         \$15,845,803.96         \$24,67%         \$15,87%         \$11,87%         \$	ISU Contract Fare	\$48,178.00	8.10%	\$144,534.00	24.29%	\$595,000.00
\$7,590.00         5.06%         \$20.053.33         13.37%         \$8           \$5248.435         \$7.90%         \$20.053.33         13.37%         \$8           \$62.484.375         \$7.90%         \$161,841.89         \$1.39%         \$8           \$648.497.24         \$7.20%         \$1.545,03.06         \$2.067%         \$8           \$78.225.39         \$6.05%         \$20.17,533.01         \$2.456.83         \$1.10%           \$47.413.05         \$6.17%         \$217,156.80         \$1.13%         \$1.13%           \$47.413.05         \$6.17%         \$217,156.80         \$1.13%         \$1.13%           \$47.413.05         \$6.17%         \$217,156.80         \$1.13%         \$1.13%           \$47.413.05         \$6.17%         \$217,156.80         \$1.13%         \$1.13%           \$15.01.02.04         \$1.40%         \$4.266.62         \$2.273%         \$1.13%           \$15.01.02.04         \$1.40%         \$4.10%         \$1.80%         \$2.266.60         \$2.273%         \$1.13%           \$1.02.02.03         \$1.20%         \$2.10.26         \$2.10%         \$2.23%         \$2.23%         \$2.23%         \$2.23%         \$2.23%         \$2.23%         \$2.23%         \$2.23%         \$2.23%         \$2.23%         \$2.23%	Other Contract Fares	\$6,479.44	4.47%	\$16,835.44	11.61%	\$145,000.00
\$523.6.91         7,390%         \$419.12         13.97%         \$1,345,803.96         13.97%         \$1,347,80         \$1,34	Advertising Revenue	\$7,590.00	2.06%	\$20,053.33	13.37%	\$150,000.00
\$62,484.35         3.73%         \$184,41.89         10.86%         \$1           \$484,972.94         7.74%         \$1,545,803.96         24.67%         \$1           \$18,225.39         6.03%         \$221,756.80         17.15%         \$1           \$64,625.75         6.17%         \$221,756.80         17.15%         \$1           \$64,625.76         6.17%         \$21,733.01         20.73%         \$1           \$151,717.20         8.46%         \$20,710.54         21.38%         \$1           \$151,717.20         8.46%         \$407,589.52         22.73%         \$1           \$100.48         \$11,90%         \$407,889.52         \$27.38%         \$1           \$100.48         \$11,90%         \$407,886.82         \$2.73%         \$1           \$100.46         \$10,40%         \$140,88         \$14.79%         \$1           \$100.46         \$10,40%         \$140,88         \$14.79%         \$1           \$100.46         \$10,40%         \$1,40%         \$1,40%         \$1,40%         \$1           \$100.46         \$10,40%         \$1,40%         \$1,40%         \$1,40%         \$1,40%         \$1           \$100.46         \$10,40%         \$1,40%         \$1,40%         \$1,40%	Miscellaneous Revenue	\$236.91	7.90%	\$419.12	13.97%	\$3,000.00
\$484,972.94         774%         \$1,545,803.96         24,67%         \$6           \$78,225.39         6.05%         \$221,758.90         17.15%         \$15           \$84,825.75         6.17%         \$15,45,803.90         24,67%         \$1,545,803.90         \$17.15%         \$11.86           \$84,743.06         \$6.05%         \$217,533.01         20.78%         \$11.30%         \$11.30%         \$11.30%         \$11.30%         \$11.30%         \$11.30%         \$11.30%         \$11.30%         \$1.30%	Total Operating Revenue	\$62,484.35	3.73%	\$181,841.89	10.86%	\$1,675,000.00
\$184,972.94         7.74%         \$1,546,803.96         24.67%         \$6           \$76,625.39         6.05%         \$22,1768.80         17.15%         \$17.15% <t< td=""><td>Operating Expenses</td><td></td><td></td><td></td><td></td><td></td></t<>	Operating Expenses					
SF6,225.79         6.05%         \$221,756.80         17.15%         \$1           ense         \$74,225.75         6.17%         \$217,53.01         20.78%         \$1           \$47,413.05         6.17%         \$217,68.0         17.15%         \$1           \$151,717.20         8.46%         \$407,589.52         21.38%         \$1           \$150,14.97         4.17%         \$407,589.52         22.73%         \$1           \$150,014.97         4.17%         \$40,580.52         22.73%         \$1           \$150,014.97         4.17%         \$40,686.2         22.73%         \$1           \$150,014.97         4.17%         \$19,826.2         22.73%         \$1           \$150,014.97         4.17%         \$19,826.2         \$2,23%         \$1           \$150,014.97         4.17%         \$19,826.2         \$2,23%         \$2           \$150,014.07         \$10,40%         \$24,680.49         \$2,35%         \$2	Operators Wages	\$484,972.94	7.74%	\$1,545,803.96	24.67%	\$6,267,000.00
S64,625.75         6.17%         \$217,533.01         20.78%         \$1           S74,43.06         6.75%         \$160,102.64         21.38%         \$1           \$75,468.92         6.11%         \$150,171.80         \$46%         \$10,71%         \$1           \$799.07         2.10%         \$40,866.3         11.30%         \$1	Maintenance Wages	\$78,225.39	6.05%	\$221,756.80	17.15%	\$1,293,000.00
### Stance	Administration Wages	\$64,625.75	6.17%	\$217,533.01	20.78%	\$1,047,000.00
\$25,488.92	Employer Payroll Tax Expense	\$47,413.05	6.75%	\$150,102.64	21.38%	\$702,000.00
\$151,717.20         8.46%         \$407,589.52         22.73%         \$11.30%           \$799.07         \$1.0%         \$4,265.63         11.30%         \$1.30%           \$10.04         \$1.0%         \$4,265.63         11.30%         \$1.30%           \$10.045.24         \$1.0%         \$1.9828.28         \$18.43%         \$2.837.77.18         \$2.837.77.18         \$2.83%         \$1.83%           \$10.045.24         \$1.06%         \$1.00%         \$2.4580.49         \$2.34.580.49         \$2.36%         \$1.70%         \$2.36%         \$1.70%         \$1.83%         \$1.83%         \$1.83%         \$1.83%         \$1.83%         \$1.83%         \$1.83%         \$1.83%         \$1.83%         \$1.83%         \$1.70%         \$1	Retirement Plan	\$25,468.92	6.11%	\$82,171.69	19.71%	\$417,000.00
\$130,04.97         2.10%         \$4,295.63         11.30%         \$130,04.97         4.17%         \$83,177.18         26.83%         \$130,04.97         \$170,048.23         \$130,04.97         \$170,048.23         \$140,08         \$140	Group Insurance	\$151,717.20	8.46%	\$407,589.52	22.73%	\$1,793,000.00
\$13,014.97         \$17,04.97         \$17,04.97         \$17,04.97         \$6.83%         \$8           vices         \$8,260.48         11.96%         \$19,828.28         \$28,74%         \$8           \$10,345.24         \$1,96%         \$19,828.28         \$28,74%         \$8           \$2,981.17         \$18,33%         \$2,566.56         \$34,79%         \$34,79%           \$2,248.38         \$5,00%         \$3,012.50         \$18,33%         \$3,012.50         \$34,79%           \$2,248.38         \$5,00%         \$3,017.50         \$19,22%         \$3,00%         \$3,02%         \$3,00%	Uniform Expense	\$799.07	2.10%	\$4,295.63	11.30%	\$38,000.00
SB,250.48         11,96%         \$19,828.28         28,74%         \$10,345.24         9.40%         \$24,580.49         22.35%         \$5         \$10,345.24         9.40%         \$24,580.49         22.35%         \$5         \$10,345.24         \$10,345.24         \$10,345.24         \$10,345.24         \$10,345.24         \$20,012.00         \$22,35%         \$3,012.05         \$18,33%         \$25,656.00         \$3,012.05         \$18,33%         \$25,626.00         \$3,012.05         \$10,92%         \$3,012.05         \$10,92%         \$20,00%	Professional Services	\$13,014.97	4.17%	\$83,717.18	26.83%	\$312,000.00
vices         \$10,345.24         9.40%         \$24,580.49         22.35%         \$8           \$2,981.17         18.63%         \$5,565.60         34.79%         \$3,012.50         18.83%           \$603.00         \$580.20.10         6.55%         \$177,978.15         20.09%         \$8           \$2,248.38         5.00%         \$8,982.00         19.92%         \$8           \$4,400.00         4.88%         \$12,885.26         14.32%         \$8           \$4,400.00         4.88%         \$12,885.26         14.32%         \$8           \$4,400.00         4.88%         \$12,885.26         14.32%         \$8           \$4,400.00         4.88%         \$12,885.26         14.32%         \$8           \$6,644.95         13.29%         \$13.20%	Outside Repair-Labor		11.96%	\$19,828.28	28.74%	\$69,000.00
\$2,981.17 18.63% \$5,565.60 34.79% significantly ling/Temp Help \$603.00 3.77% \$3,012.50 18.83% \$603.00 \$5,002.05 \$6,565.80 \$177,978.15 \$0.09% \$1,248.38 \$0.00% \$1,248.38 \$0.09% \$1,248.38 \$0.09% \$1,248.38 \$0.09% \$1,248.38 \$0.09% \$1,248.38 \$0.09% \$1,248.38 \$0.09% \$1,248.38 \$0.09% \$1,248.38 \$0.09% \$1,248.38 \$0.09% \$1,248.38 \$0.09% \$1,328% \$1,329% \$1,7702.05 \$1,741% \$1,000% \$1,31.77 \$1,328% \$1,7702.05 \$1,741% \$1,441%	Contract Maintenance Services	\$10,345.24	9.40%	\$24,580.49	22.35%	\$110,000.00
ing/Temp Helip \$603.00 3.77% \$3,012.50 18.83% \$10,07 to \$20.09% \$2,0248.38 \$5,021.05 \$5,024.05 \$10,00% \$19,02% \$2,040.00 4.89% \$12,865.6 14.32% \$2,664.95 \$13.29% \$21,317.01 42.63% \$17,702.05 7.41% \$33,037.7 13.82% \$1,066,04.35 \$17,702.05 \$14.415.53 \$14.473.60 \$2.83% \$14.473.60 \$2.83% \$14.473.60 \$2.83% \$14.473.60 \$2.83% \$14.473.60 \$2.83% \$14.473.60 \$2.83% \$14.473.60 \$2.83% \$14.473.60 \$2.83% \$14.473.60 \$2.83% \$14.473.60 \$2.83% \$14.473.60 \$2.83% \$14.473.60 \$2.83% \$14.473.60 \$2.83% \$14.473.60 \$2.83% \$22.60.00 \$6.83% \$22.60.30 \$6.83% \$22.103,883.00 \$22.53% \$23.60% \$23.500.00 \$6.83% \$22.103,883.00 \$22.53% \$23.60%	Custodial Services		18.63%	\$5,565.60	34.79%	\$16,000.00
\$58,021.05 \$52,248.38 \$5.00% \$8,962.00 \$8,962.00 \$19,92% \$2,248.38 \$5.00% \$8,962.00 \$19,92% \$4,400.00 \$4,89% \$12,885.26 \$14,32% \$6,644.95 \$13,29% \$21,317.01 \$4,564.35 \$17,702.05 \$7,41% \$53,037.73 \$13,82% \$17,702.05 \$7,41% \$53,037.73 \$13,82% \$17,702.05 \$7,41% \$53,037.73 \$13,82% \$13,98,631.46 \$1,418.53 \$11,415.53 \$1,066,094.75 \$1,1415.53 \$1,066,094.75 \$1,066,094.75 \$1,066,094.75 \$1,066,094.75 \$1,066,094.75 \$1,066,094.75 \$1,066,094.75 \$1,083,000 \$1,90% \$2,500.00 \$1,90% \$2,500.00 \$1,90% \$2,500.00 \$1,90% \$2,500.00 \$1,30% \$2,500.00 \$1,30% \$2,500.00 \$1,30% \$2,500.00 \$1,30% \$2,50% \$2,	Employee Recruiting/Testing/Temp Help	\$603.00	3.77%	\$3,012.50	18.83%	\$16,000.00
\$2,248.38 5.00% \$8,962.00 19.92% \$4,400.00 4.89% \$12,885.26 14.32% \$25,656.47 13.16% \$86,865.13 44.54% \$8,686.85 13 44.54% \$8,686.85 13 44.54% \$8,686.85 13 44.54% \$8,686.85 13 44.54% \$8,686.85 13 44.54% \$8,686.85 13 44.54% \$8,686.85 13 44.54% \$8,686.85 13 44.54% \$8,686.85 13 44.54% \$8,686.85 13 44.54% \$8,693.45 13.82% \$8,693.45 13.82% \$8,693.45 13.82% \$8,693.45 13.82% \$8,693.45 13.82% \$8,693.45 13.82% \$8,693.45 13.82% \$8,693.45 13.82% \$8,693.83 13.33% \$8,693.83 13.33% \$8,693.83 13.33% \$8,693.83 13.33% \$8,693.83 13.33% \$8,693.82	Fuel	\$58,021.05	6.55%	\$177,978.15	20.09%	\$886,000.00
\$4,400.00	Lubricants	\$2,248.38	2.00%	\$8,962.00	19.92%	\$45,000.00
\$5,5,656.47 13.16% \$86,845.13 44,54% \$8,644.95 13.29% \$13.29% \$27,317.01 42,63% \$1,63% \$1,702.05 7.41% \$33,037.73 13.82% \$17,702.05 7.41% \$33,037.73 13.82% \$23,042.00 10.51% \$23,042% \$24,044.53 10.51% \$24,048 \$24,038 \$24,0	Tires	\$4,400.00	4.89%	\$12,885.26	14.32%	\$90,000.00
\$6,644.95	Bus Repair Parts		13.16%	\$86,855.13	44.54%	\$195,000.00
\$4,694.32	Other Materials & Supplies		13.29%	\$21,317.01	42.63%	\$50,000.00
siges         \$17,702.05         7.41%         \$33,037.73         13.82%         \$58,0349.00         \$39,037.73         \$31,82%         \$58,0349.00         \$39,037.73         \$31,82%         \$39,037.73         \$31,82%         \$31,82%         \$31,907.00         \$31,90.37         \$31,90.37         \$31,90.39         \$31,90.	Shelters/Signs/Shop Tools	(1	27.61%	\$6,038.56	35.52%	\$17,000.00
\$17,948.36	Computer and Office Supplies		7.41%	\$33,037.73	13.82%	\$239,000.00
\$28,631.46 6.93% \$84,348.45 20.42% \$315.00 0.61% \$1,473.50 2.83% \$11,415.53 4.06% \$29,543.25 10.51% \$14,73.50 2.83% \$14,605,094.75 7.35% \$1,005,010.40 7.83% \$1,005,010.40 7.83% \$1,005,010.40 7.83% \$1,005,010.40 7.83% \$1,005,010.40 7.83% \$1,005,010.40 7.83% \$1,005,010.40 7.83% \$1,005,010.40 7.83% \$1,005,010.40 7.83% \$1,005,010.60 7.36% \$1,005,01	Utilities		11.81%	\$36,349.00	23.91%	\$152,000.00
\$315.00 0.61% \$1,473.50 2.83%   \$11,415.53 4.06% \$29,543.25 10.51% \$14,73.60 2.83%   \$1,066,094.75 7.35% \$3,264,745.34 22.52% \$14,    ubsidies and Grants (\$1,003,610.40) 7.83% (\$3,082,903.45) 24.04% (\$12,    \$63,333.33 8.33% \$189,999.99 25.00% \$5,    19,90% \$5,    19,90% \$5,    19,90% \$5,    19,90% \$5,    19,90% \$5,    19,90% \$5,    19,90% \$5,    10,51% \$14,73.60    10,51% \$14,73% \$1,050,00    10,51% \$1,051% \$1	Corporate Insurance	\$28,631.46	6.93%	\$84,348.45	20.42%	\$413,000.00
\$11,415.53         \$106%         \$29,543.25         10.51%         \$1406,094.75         \$1406,094.75         \$1406,094.75         \$1406,094.75         \$1406,094.75         \$1406,094.75         \$1406,094.75         \$1406,094.75         \$1400         \$	Dues/Subscriptions/Fees	\$315.00	0.61%	\$1,473.50	2.83%	\$52,000.00
\$1,066,094.75       \$1,066,094.75       7.35%       \$3,264,745.34       22.52%       \$14,005         ubsidies and Grants       (\$1,003,610.40)       7.83%       (\$3,082,903.45)       24.04%       (\$12,025,033.45)       \$14,04%       (\$12,025,033.45)       \$15,000       \$15,00	Printing/Marketing/Training	\$11,415.53	4.06%	\$29,543.25	10.51%	\$281,000.00
ubsidies and Grants         (\$1,003,610.40)         7.83%         (\$3,082,903.45)         24.04%         (\$12,200%)           fling Assistance         \$63,333.33         8.33%         \$189,999.99         25.00%         \$5           I Assitance         \$32,500.00         6.63%         \$97,500.00         19.90%         \$5           Igance         \$198,097.00         9.42%         \$659,262.00         31.33%         \$2,133           \$980,824.33         7.73%         \$3,050,644.99         24.03%         \$12,	Total Operating Expenses	\$1,066,094.75	7.35%	\$3,264,745.34	22.52%	\$14,500,000.00
ubsidies and Grants         (\$1,003,610.40)         7.83%         (\$3,082,903.45)         24.04%         (\$12,040)           titing Assistance         \$63,333.33         8.33%         \$189,999.99         25.00%         \$           I Assitance         \$32,500.00         6.63%         \$97,500.00         19.90%         \$           In Assistance         \$686,894.00         7.36%         \$2,103,883.00         22.53%         \$9,90,90           Itance         \$198,097.00         9.42%         \$659,262.00         31.33%         \$2,133           \$980,824.33         7.73%         \$3,050,644.99         24.03%         \$12,	Operating Assistance					
\$63,33.33       \$63,33.33       \$63,83%       \$189,999.99       25.00%       \$5         Absitance       \$32,500.00       6.63%       \$97,500.00       19.90%       \$5         ng Assistance       \$686,894.00       7.36%       \$2,103,883.00       22.53%       \$9,0         stance       \$198,097.00       9.42%       \$659,262.00       31.33%       \$2,0         \$980,824.33       7.73%       \$3,050,644.99       24.03%       \$12,0	Operating Deficit Before Subsidies and Grants	(\$1,003,610.40)	7.83%	(\$3,082,903.45)	24.04%	(\$12,825,000.00)
Assitance         \$32,500.00         6.63%         \$97,500.00         19.90%         \$ 19.90%         \$ 19.90%         \$ 20.53%	City of Bloomington Operating Assistance	\$63,333.33	8.33%	\$189,999.99	25.00%	\$760,000.00
942% \$2,103,883.00 22.53% \$9, sp., stance \$198,097.00 9.42% \$659,262.00 31.33% \$2, sp., sp., sp., sp., sp., sp., sp., sp.	Town of Normal Operating Assitance	\$32,500.00	6.63%	\$97,500.00	19.90%	\$490,000.00
\$198,097.00     9.42%     \$659,262.00     31.33%     \$2,       \$980,824.33     7.73%     \$3,050,644.99     24.03%     \$12,	Illinois Downstate Operating Assistance	\$686,894.00	7.36%	\$2,103,883.00	22.53%	\$9,339,000.00
\$980,824.33 7.73% \$3,050,644.99 24.03% \$12,	FTA 5307 Operating Assistance	\$198,097.00	9.42%	\$659,262.00	31.33%	\$2,104,000.00
	Total Operating Assistance	\$980,824.33	7.73%	\$3,050,644.99	24.03%	\$12,693,000.00
	10/19/2020 5:10:25 PM					Page 1 of

## **Financial Reports**



Notes: Other Contract Fares revenue decreased \$3,847 in September 2020 from September 2019 due to Heartland Community College and Medicaid billing. Total Cash Fares decreased \$34,305 in September 2020 from September 2019. Total Pass Fares decreased \$18,940 in September 2020 from September 2019.



Actual

■ Budget

■ FY21

FY20

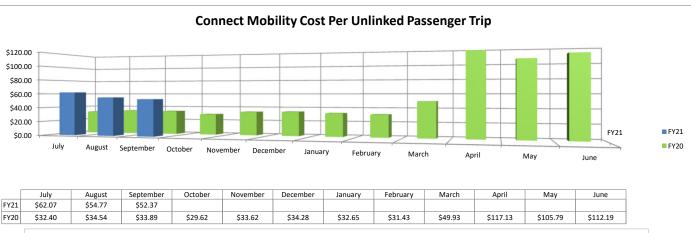
	July	August	September	October	November	December	January	February	March	April	May	June
Actual	\$1,129,094	\$1,069,557	\$1,066,095									
Budget	\$1,208,333	\$1,208,333	\$1,208,333	\$1,208,333	\$1,208,333	\$1,208,333	\$1,208,333	\$1,208,333	\$1,208,333	\$1,208,333	\$1,208,333	\$1,208,333

Notes:

### **Fixed Route Cost Per Unlinked Passenger Trip** \$12.00 \$10.00 \$8.00 \$6.00 \$4.00 \$2.00 FY21 \$0.00 September October December January February April May

	July	August	September	October	November	December	January	February	March	April	May	June
FY21	\$7.43	\$7.65	\$6.42									
FY20	\$5.06	\$4.01	\$3.52	\$3.13	\$3.70	\$4.61	\$4.16	\$3.30	\$5.40	\$9.26	\$8.72	\$10.77

Notes: Expenses increased \$6,432 in September 2020 from September 2019. Trips decreased 101,619 in September 2020 from September 2019.



Notes: Expenses decreased \$124 in September 2020 from September 2019. Trips decreased by 2,480 in September 2020 from September 2019.

## Fixed Route Cost Per Maintenance Mile (Excluding Fuel) Unaudited \$2.00 \$1.50 \$1.00 \$0.50 \$0.00 July August September October November December January February March April May June

FY21

FY20

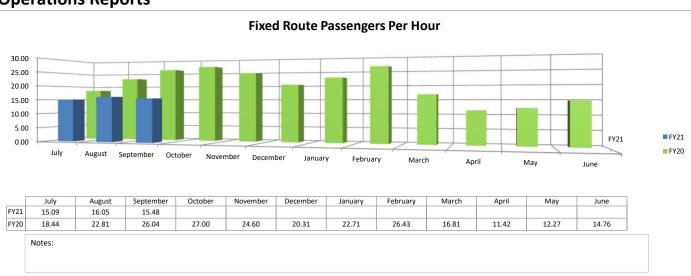
	July	August	September	October	November	December	January	February	March	April	May	June
FY21	\$1.02	\$1.02	\$1.05									
FY20	\$0.84	\$0.77	\$0.89	\$0.87	\$0.94	\$0.90	\$1.02	\$1.03	\$1.02	\$1.05	\$1.20	\$1.67

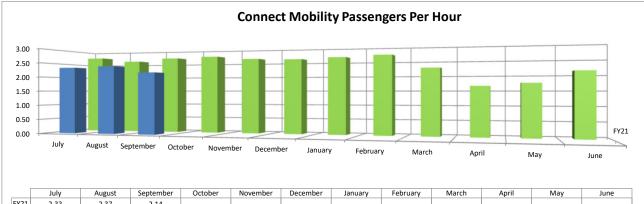
Notes: Fixed Route maintenance expense increased \$12,442 in September 2020 from September 2019. Fixed Route miles decreased 5,651 in September 2020 from September 2019.



Notes: Connect Mobility maintenance expense decreased \$1,385 in September 2020 from September 2019. Mobility miles decreased 11,230 in September 2020 from September 2019.

## **Operations Reports**



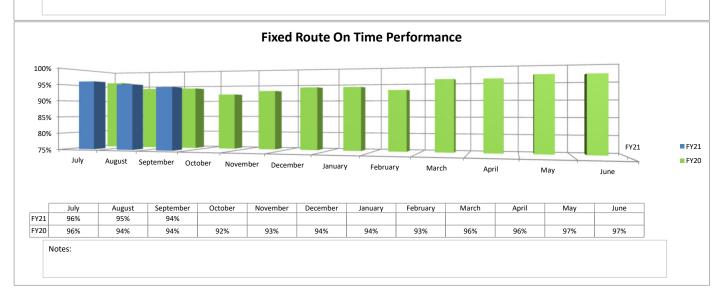


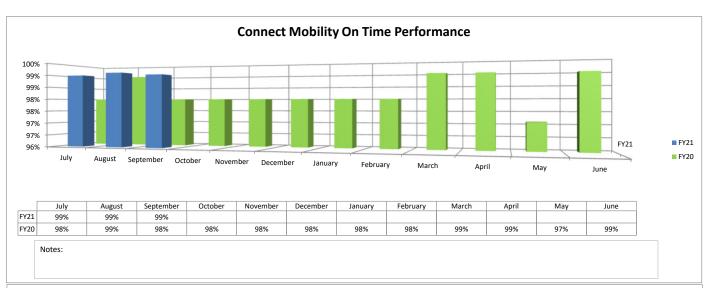
■ FY21

FY20

	July	August	September	October	November	December	January	February	March	April	May	June
FY21	2.33	2.37	2.14									
FY20	2.74	2.60	2.70	2.74	2.64	2.61	2.66	2.72	2.27	1.67	1.76	2.14
-												

Notes:



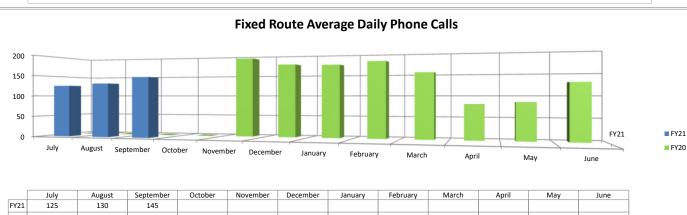




■ FY21

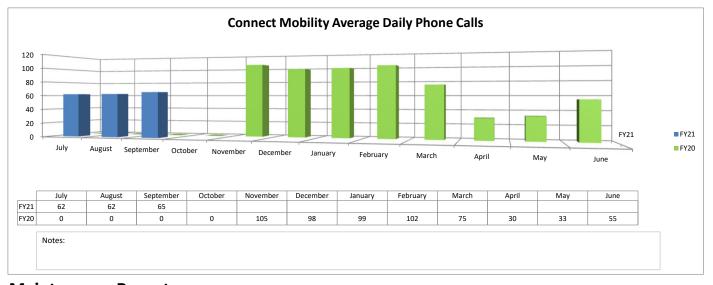
	July	August	September	October	November	December	January	February	March	April	May	June
FY21	2	2	8									
FY20	1	3	1	3	5	3	1	1	2	2	2	3

Notes:

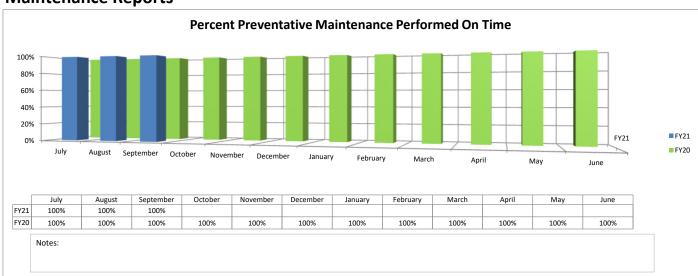


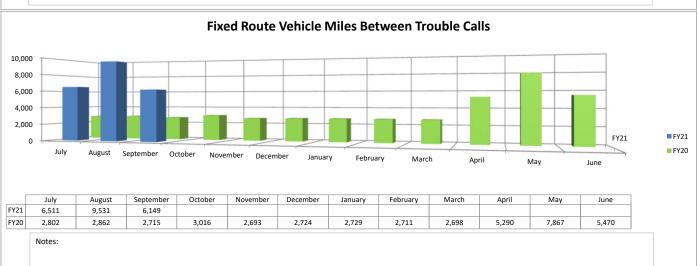
	July	August	September	October	November	December	January	rebruary	IVIALCII	April	iviay	Julie
FY21	125	130	145									
FY20	0	0	0	0	192	176	174	181	154	81	86	130

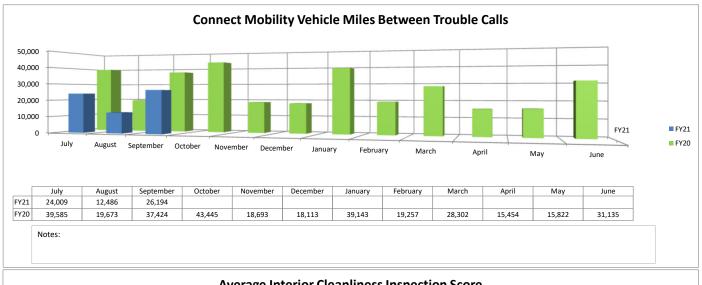
Notes:

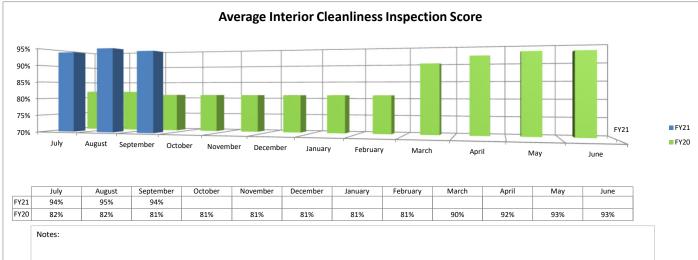


## **Maintenance Reports**

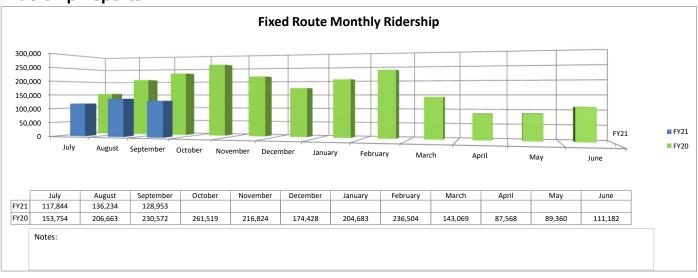


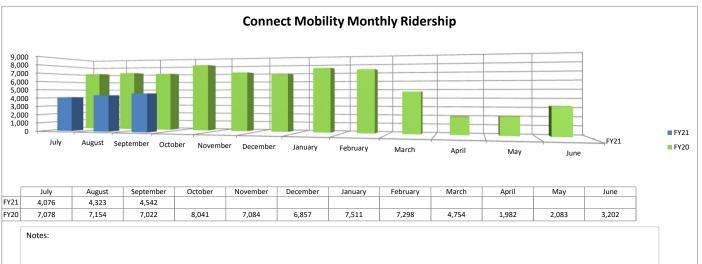


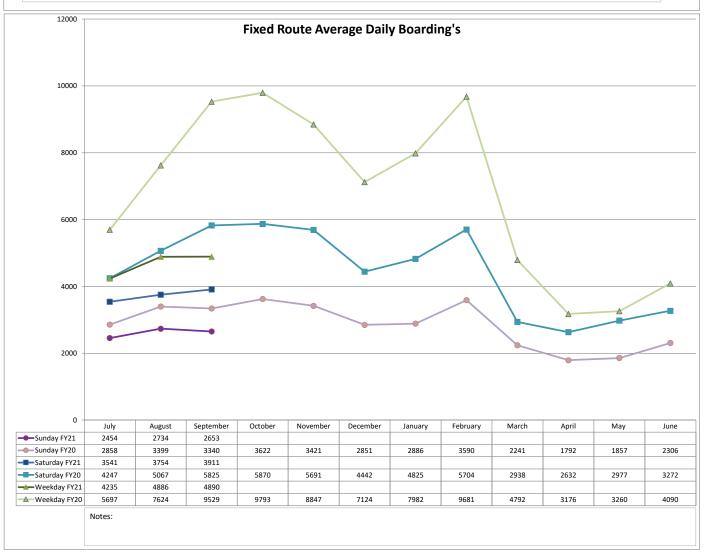




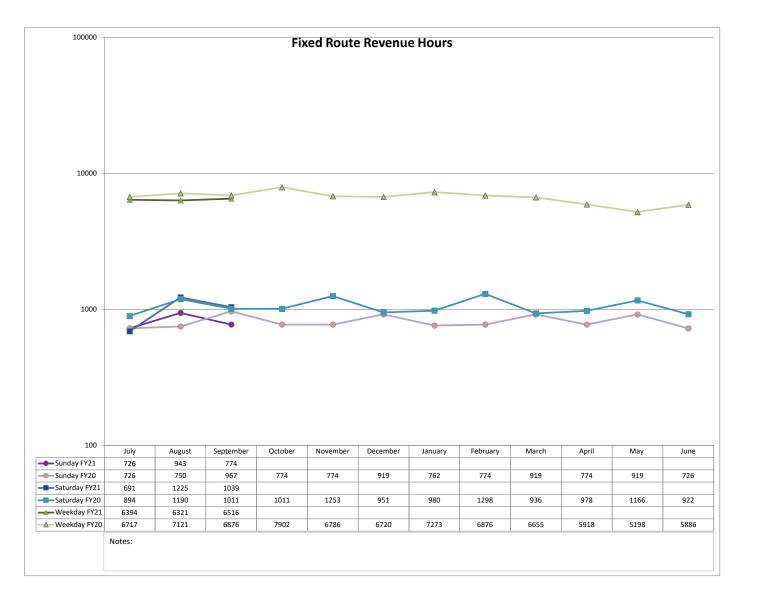
## **Ridership Reports**

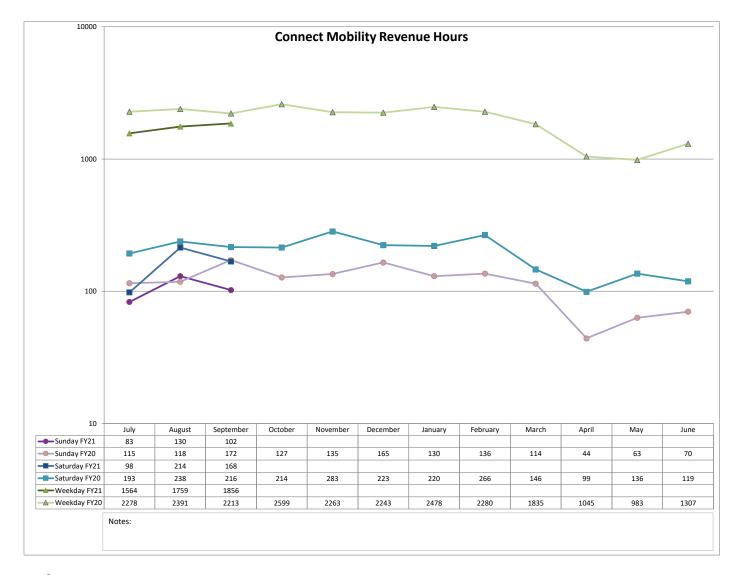




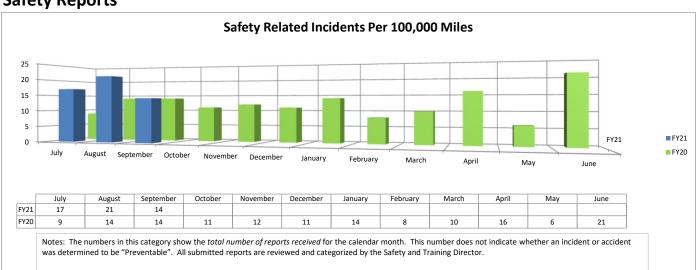


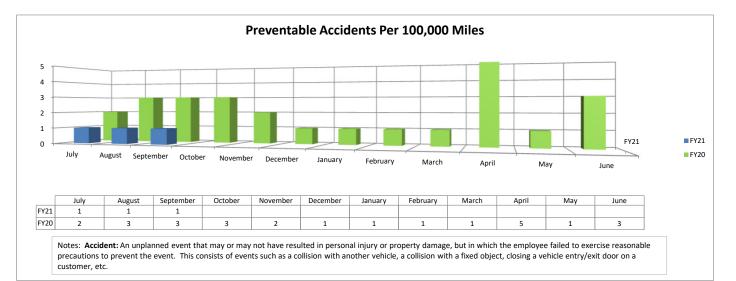




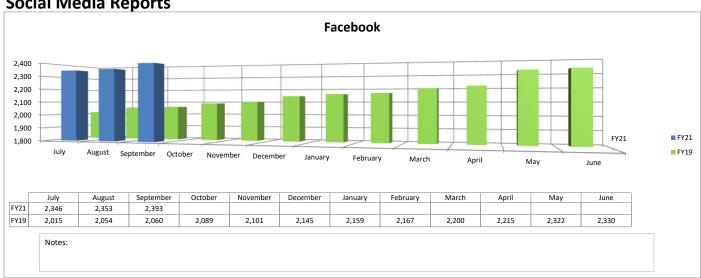


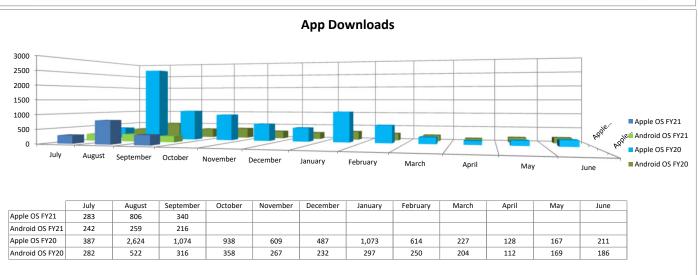
## **Safety Reports**

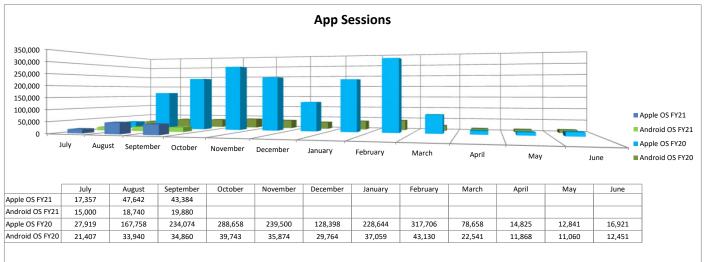


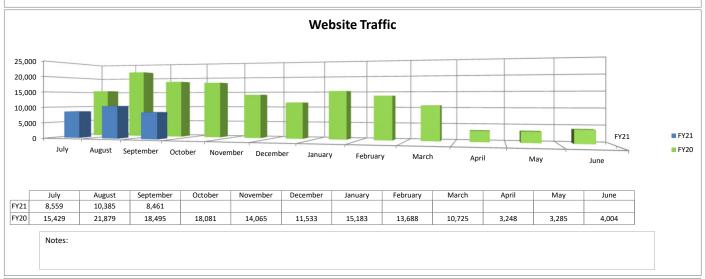


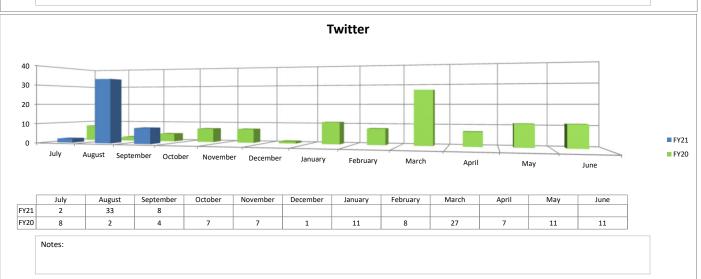
**Social Media Reports** 

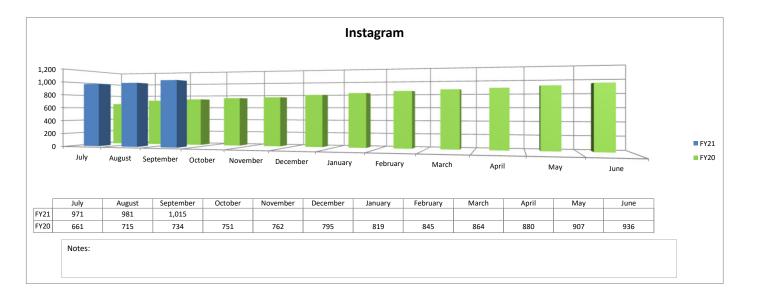














Statistics	Sep 20				Sep 19				% Change			
	Customers	Revenue Miles	Revenue Hours	Boardings per Revenue Hour	Customers	Revenue Miles	Revenue Hours	Boardings per Revenue Hour	Customers	Revenue Miles	Revenue Hours	Boardings per Revenue Hour
Connect Transit												
Green	18,543	8,111	826	22.45	27,680	7,915	806	34.34	-33.0%	2.5%	2.5%	-34.6%
Red	20,855	14,320	1,332	15.66	31,187	14,168	1,320	23.63	-33.1%	1.1%	0.9%	-33.7%
Lime	23,916	17,892	1,371	17.45	26,723	17,279	1,358	19.68	-10.5%	3.5%	1.0%	-11.4%
Aqua	4,769	2,039	146	32.70	6,932	2,697	192	36.20	-31.2%	-24.4%	-23.8%	-9.7%
Orange	2,907	3,689	282	10.31	4,294	4,733	360	11.93	-32.3%	-22.1%	-21.7%	-13.6%
Gold	4,003	5,187	419	9.55	5,472	4,926	416	13.15	-26.8%	5.3%	0.7%	-27.4%
Purple	7,875	7,941	545	14.46	11,896	10,909	728	16.34	-33.8%	-27.2%	-25.2%	-11.5%
Blue	3,523	3,230	282	12.49	5,477	4,270	374	14.66	-35.7%	-24.4%	-24.5%	-14.8%
Brown	3,265	4,006	349	9.35	5,305	3,977	347	15.30	-38.5%	0.7%	0.7%	-38.9%
Tan	4,085	5,858	475	8.60	5,828	5,823	472	12.35	-29.9%	0.6%	0.6%	-30.3%
Pink	7,831	4,746	374	20.94	10,630	4,643	366	29.04	-26.3%	2.2%	2.2%	-27.9%
Yellow	6,888	6,618	462	14.91	18,341	8,483	592	30.98	-62.4%	-22.0%	-22.0%	-51.9%
Olive	-				-	-	-					
Redbird	9,965	7,972	730	13.65	57,903	7,771	714	81.10	-82.8%	2.6%	2.3%	-83.2%
Silver	5,845	5,334	421	13.88	7,504	6,616	558	13.45	-22.1%	-19.4%	-24.6%	3.2%
Eastview	-				-	-	-					
Red Express	2,373	2,154	168	14.13	3,060	2,051	160	19.13	-22.5%	5.0%	5.0%	-26.1%
Lime Express	2,310	2,064	147	15.71	2,340	1,966	140	16.71	-1.3%	5.0%	5.0%	-6.0%
Total Fixed Route	128,953	101,162	8,329	15.48	230,572	108,227	8,901	25.90	-44.1%	-6.5%	-6.4%	-40.2%
Demand Response												
Connect Mobility	4,001	21,626	2,122	2.14	6,553	30,085	2,601	2.52	-38.9%	-28.1%	-18.4%	-15.0%
Medicaid	541				469							
Total Demand Response	4,542	21,626	2,122	2.14	7,022	30,085	2,601	2.70	-35.3%	-28.1%	-18.4%	-20.7%
SYSTEM TOTALS	133,495	122,788	10,451	12.77	237,594	138,312	11,502	20.66	-43.8%	-11.2%	-9.1%	-38.2%



Statistics	YTD 21				YTD 20				% Change			
	Customers	Revenue Miles	Revenue Hours	Boardings per Revenue Hour	Customers	Revenue Miles	Revenue Hours	Boardings per Revenue Hour	Customers	Revenue Miles	Revenue Hours	Boardings per Revenue Hour
Connect Transit												
Green	56,486	24,403	2,485	22.73	78,153	24,236	2,468	31.67	-27.7%	0.7%	0.7%	-28.2%
Red	65,014	44,331	4,128	15.75	91,422	44,275	4,125	22.16	-28.9%	0.1%	0.1%	-28.9%
Lime	76,352	53,424	4,248	17.97	84,530	53,733	4,245	19.91	-9.7%	-0.6%	0.1%	-9.7%
Aqua	14,879	6,324	452	32.92	21,979	8,504	601	36.55	-32.3%	-25.6%	-24.8%	-9.9%
Orange	8,586	11,432	874	9.82	13,782	14,878	1,130	12.20	-37.7%	-23.2%	-22.7%	-19.5%
Gold	12,296	16,118	1,299	9.47	16,939	15,434	1,298	13.05	-27.4%	4.4%	0.1%	-27.5%
Purple	24,660	24,856	1,689	14.60	37,074	33,759	2,285	16.22	-33.5%	-26.4%	-26.1%	-10.0%
Blue	10,903	9,998	874	12.47	17,139	13,400	1,173	14.62	-36.4%	-25.4%	-25.4%	-14.7%
Brown	10,041	12,418	1,083	9.28	15,242	12,409	1,082	14.09	-34.1%	0.1%	0.1%	-34.2%
Tan	11,349	17,835	1,474	7.70	15,950	18,122	1,469	10.86	-28.8%	-1.6%	0.4%	-29.1%
Pink	23,736	15,493	1,156	20.53	31,415	14,662	1,156	27.18	-24.4%	5.7%	0.0%	-24.4%
Yellow	20,223	19,797	1,381	14.64	44,079	21,916	1,529	28.83	-54.1%	-9.7%	-9.7%	-49.2%
Olive	-	-	-		-	-	-					
Redbird	17,910	13,034	1,206	14.86	85,456	12,091	1,121	76.23	-79.0%	7.8%	7.5%	-80.5%
Silver	16,548	16,507	1,305	12.68	22,661	21,756	1,753	12.93	-27.0%	-24.1%	-25.5%	-1.9%
Eastview	-	-	-		-	-	-					
Red Express	6,664	6,666	520	12.82	7,636	6,564	512	14.91	-12.7%	1.6%	1.6%	-14.1%
Lime Express	7,384	6,388	455	16.23	7,532	6,290	448	16.81	-2.0%	1.6%	1.6%	-3.5%
Total Fixed Route	383,031	299,025	24,628	15.55	590,989	322,030	26,394	22.39	-35.2%	-7.1%	-6.7%	-30.5%
Demand Response												
Connect Mobility	11,430	62,582	5,695	2.27	19,973	93,099	7,934	2.52	-42.8%	-32.8%	-28.2%	-9.7%
Medicaid	1,511											
Total Demand Response	12,941	62,582	5,695	2.27	19,973	93,099	7,934	2.52	-35.2%	-32.8%	-28.2%	-9.7%
SYSTEM TOTALS	395,972	361,607	30,323	13.06	610,962	415,129	34,328	17.80	-35.2%	-12.9%	-11.7%	-26.6%



## **MEMO**

**DATE:** October 27, 2020

TO: Board of Trustees

FROM: Martin Glaze, Interim General Manager

**SUBJECT:** Recommendation for Continued Suspension of Fare Collection

**RECOMMENDATION:** That the Board of Trustees approve continued suspension of fare collection until March 8, 2021.

BACKGROUND: Connect has implemented procedures and policies to protect employees and passengers including mandatory masks, rear-door boarding, reduced service levels, driver barriers and additional bus cleaning. The suspension of fare collection was implemented to reduce crowding at the front doors and farebox and to reduce interaction time with the drivers.

DISCUSSION: Connect continues to monitor best practices, advice from appropriate medical and health professionals and watch local and national trends. With winter and the flu season approaching and numbers on the rise, it would be best to extend the free fares throughout winter and reevaluate as spring approaches.

FINANCIAL IMPACT: Staff is estimating a loss of approximately \$300,000 in farebox revenue from November to March. This fare revenue will be replaced with federal funding provided by the CARES Act.



**MEMO** 

**DATE:** October 27, 2020

TO: Board of Trustees

FROM: Patrick Kuebrich, Finance Director

**SUBJECT:** Recommendation for Authorized Signatories

RECOMMENDATION: David White, Safety and Training Director, Steven Stockton, IT Manager, and Shelly Perry, Operations Manager be authorized signatories for all of Connect Transit's bank accounts.

BACKGROUND: Connect Transit must have two (2) signatures on each check that is written. As a result of staffing changes, it has become necessary to authorize an alternative signer. Staff recommends three (3) signatories, David White, Safety and Training Director, Steven Stockton, IT Manager, and Shelly Perry, Operations Manager to cover when one or the other are out of the office.

FINANCIAL IMPACT: None.



## **MEMO**

**DATE:** October 27, 2020

TO: Board of Trustees

FROM: Dave White, Safety and Training Director

SUBJECT: Recommendation to Adopt Agency Safety Plan

**RECOMMENDATION:** That the Agency Safety Plan be adopted.

BACKGROUND: On July 19, 2018 the Federal Transit Administration published the Public Transit Agency Safety Plan Final Rule, which required certain operators of public transportation systems that receive Federal funds under FTA's Urbanized Area Formula Grants to develop safety plans that include the processes and procedures to implement Safety Management Systems.

The original implementation date was July of 2020, but the deadline was extended to December 31, 2020 due to the current pandemic.

The Agency Safety Plan must be adopted by the Accountable Executive and the Board of Trustees.

## **DISCUSSION:**

The Agency Safety Plan will:

- Requires Transit agencies to have a safety plan in place by December 31, 2020 and to self-certify annually
- Identify an Accountable Executive who has ultimate responsibility for carrying out the Agency Safety Plan, who has control or direction over the human and capital resources needed to develop and maintain the plan, and is accountable for ensuring that the agency's SMS is effectively implemented and that action is taken, as necessary, to address substandard performance in the SMS.
- Identify a Chief Safety Officer or SMS Executive who is adequately trained and has the authority and responsibility for day-to-day implementation and operation of the SMS.



- Establish Performance Targets based on the safety performance measures in the National Public Transportation Safety Plan.
- Enable a proactive approach to managing safety and helps allocate resources to areas of highest safety risk.
- Require a comprehensive safety training program and development of an employee reporting program.

351 Wylie Drive | Normal, Illinois 61761 | connect-transit.com | info@connect-transit.com | 309.828.9833